

FÉDÉRATION INTERNATIONALE DE MOTOCYCLISME

TECHNICAL RULES TRACK RACING (INCLUDING RULES FOR MOTOBALL)

2019

RÈGLEMENTS TECHNIQUES

COURSES SUR PISTES
(RÈGLEMENTS POUR MOTOBALL INCLUS)

Technical Rules Track Racing (Including Rules for Motoball)

2019

Règlements Techniques Courses sur Pistes (Règlements pour Motoball inclus)

YEAR 2019			
Version	Applicable as from	Modified paragraphs	
0	01.01.2019	19.04, 35.01, 01.38, 01.43, 54.05, 01.63, 65.01, 01.67, 69.02, 01.70, 77.01, 79.01, 79.02, 79.03, 79.04, 85.06, 85.14, 85.18	
1			
2			
3			
4			

Table of contents

01.01	INTRODUCTION	5
01.03	FREEDOM OF CONSTRUCTION	
01.05	CATEGORY AND GROUPS	
01.07	CLASSES	
01.11	MEASUREMENT OF CAPACITY	6
01.17	SUPERCHARGING	
01.18	TELEMETRY	
01.19	MOTORCYCLE WEIGHTS	
01.13	DESIGNATION OF MAKE	
01.23	DEFINITION OF A PROTOTYPE	
01.25	GENERAL SPECIFICATIONS	
01.26	DEFINITION OF A FRAME OF A SOLO MOTORCYCLE	
01.27	STARTING DEVICES	
01.28	FUEL TANKS	
	OPEN TRANSMISSION GUARDS	
01.29		
01.31	EXHAUST PIPES AND SILENCERS	
01.33	HANDLEBARS	
01.35	CONTROL LEVERS	
01.37	THROTTLE CONTROLS	
01.38	REV LIMITER	
01.39	FOOTRESTS	
01.41	BRAKES	1/
01.43	MUDGUARDS AND WHEEL PROTECTION	
01.45	STREAMLINING	19
01.46	INCLINATION AND SUSPENSION OF MOTORCYCLES	
01.47	WHEELS, RIMS AND TYRES (See Table 1)	
01.49	TYRES FOR 250cc/500cc SPEEDWAY AND TRACK RACING	
01.50	TYRES FOR 250cc/500cc LONG TRACK	
01.51	TYRES FOR ICE RACING	
01.52	WHEELS, RIMS AND TYRES FOR TRACK RACING SIDECARS	
01.53	ADDITIONAL SPECIFICATIONS FOR 500cc SIDECARS	
01.54	ADDITIONAL RULES FOR 1000CC TRACK RACING SIDECARS	
01.55	NUMBER PLATES	
01.56	OIL CATCH TANKS	
01.58	SPECIFICATION FOR TRACK RACING MOTORCYCLES	
01.59	SPECIFICATION FOR ICE RACING MOTORCYCLES	
01.63	FUEL AND OIL METHANOL. GASOLINE AND LUBRICANT	34
01.65	EQUIPMENT AND PROTECTIVE CLOTHING DURING PRACTICE AND	
	RACE	47
01.67	WEARING OF HELMETS	48
01.69	HELMET OPERATIVE INSTRUCTIONS	48
01.70	RECOGNISED INTERNATIONAL HELMET APPROVAL MARKS	49
01.75	BADGE OF THE FIM	
01.77	TECHNICAL VERIFICATIONS	
01.78	DANGEROUS MACHINES	
01.79	SOUND LEVEL CONTROL	
01.82	TECHNICAL SPECIFICATIONS FOR MOTOBALL MOTORCYCLES	
	ADDITIONAL RULES FOR 85 CC SPEEDWAY MOTORCYCLES	

01.84	TECHNICAL SPECIFICATIONS FOR 125 CC TRACK RACING		
	MOTORCYCLES	67	
01.85	TECHNICAL SPECIFICATIONS FOR FLAT TRACK MOTORCYCLES	69	
DIAGR	RAMS		

Any references to the male gender in this document are made solely for the purpose of simplicity, and refer also to the female gender except when the context requires otherwise.

01.01 INTRODUCTION

The term motorcycle covers all vehicles having, in principle, less than four wheels, propelled by an engine and designed essentially for the carriage of one or more persons of which one is the rider of the vehicle. The wheels must normally be in contact with the ground except momentarily or in certain exceptional circumstances. Furthermore, in order to traverse certain surfaces one or all of the wheels can be replaced with skis, rollers or chains.

01.03 FREEDOM OF CONSTRUCTION

A motorcycle must conform to the requirements of the FIM regulations, to the Supplementary Regulations, as well as to a number of specific conditions that the FIM may require for certain competitions. No restriction is placed on the make, construction or type of motorcycle used.

All solo motorcycles (Group A) must be constructed in such a way that they are entirely controlled by a rider. Motorcycles with Sidecars (Group B) must be constructed to carry a passenger.

01.05 CATEGORY AND GROUPS

Motorcycles are divided into categories which must be observed for all meetings and world record attempts.

In principle, it is forbidden for different categories, groups and classes to compete in the same race, unless the Supplementary Regulations state otherwise.

Category I

Motorcycles propelled by the action of one wheel in contact with the ground. The other categories are not applicable to Track Racing.

Group A1 - Solo Motorcycles

2-wheel vehicles making only one track on the ground.

Group B1

Vehicles with three wheels, making two tracks on the ground, consisting of a motorcycle making one track and a Sidecar for a passenger making the other.

Group B2

Vehicles with three wheels, making two or three tracks on the ground in the direction of forward travel, with a permanently attached Sidecar forming a complete integral unit.

If three tracks are made, the centre-lines of the two tracks made by the motorcycle wheels must not be more than 75 mm apart. A track is determined by the longitudinal centre-line of each of the vehicle's wheels in the direction of forward travel.

01.07 CLASSES

Groups are again separated into classes according to cylinder capacities as detailed below. These classes must be observed for all meetings.

Category I

Group A1 - Solo Motorcycles

Class	Over (cc)	Up to (cc)
50	-	50
85	50	85
100	85	100
125	100	125
175	125	175
250	175	250
350	250	350
500	350	500
750	500	750
1000	750	1000
1300	1000	1300

For Classic Speedway, Long Track and Ice Racing:

- 250cc Class: Up to 250cc 4 stroke single cylinder engines
- 500cc Class: Up to 500cc 4 stroke single cylinder engines

Groups B1, B2 - Sidecars

Same as groups A1 and A2 over 175 cc.

01.11 MEASUREMENT OF CAPACITY

11.11 Reciprocating movement engine, "Otto" Cycle

The capacity of each engine cylinder is calculated by the geometric formula which gives the volume of a cylinder; the diameter is represented by the bore, and the height by the space swept by the piston from its highest to lowest point:

Capacity =
$$\frac{D^2 \times 3.1416 \times C}{4}$$

where
$$D = bore$$

and $C = stroke$

When a cylinder bore is not circular the cross sectional area must be determined by a suitable geometrical method or calculation, then multiplied by the stroke to determine capacity.

When measuring, a tolerance of 1/10 mm is permitted in the bore. If with this tolerance the capacity limit is exceeded for the class in question, a further measurement should be taken with the engine cold, to 1/100 mm limits.

11.13 Rotary engines

The capacity of an engine which determines the class in which the motorcycle shall compete in a meeting shall be calculated by:

Capacity =
$$\frac{2 \times V}{N}$$

where V = total capacity of all the chambers comprising the engine
 and N = number of turns of the motor necessary to complete one cycle in a chamber

Classified as a 4-stroke.

11.15 Wankel system

For Wankel system engines with a triangular piston, the capacity is given by the formula:

Capacity =
$$2 \times V \times D$$

where V = capacity of a single chamber and D = number of rotors

This engine is classified as a 4-stroke.

01.17 SUPERCHARGING

Supercharging by means of a device of any kind is forbidden in all meetings.

An engine, whether 2-stroke or 4-stroke, coming within any one of the recognised classes (determined by the capacity of the working cylinder) shall not be considered as supercharged when in respect of one engine cycle, the total capacity measured geometrically of the fuel charging device or devices, including the capacity of the

working cylinder (if used for injecting the fuel), does not exceed the maximum capacity of the class in question.

01.18 TELEMETRY

Information must not be transmitted in any way to or from a moving motorcycle.

An official signalling device may be required on the machine.

Automatic lap timing devices are not considered as "telemetry".

Automatic lap timing devices must not disrupt any official time keeping methods and equipment.

01.19 MOTORCYCLE WEIGHTS

The motorcycles need to be presented with an empty fuel tank.

The minimum weights (without rider and/or passenger, with all operational fluids) for motorcycles are:

For 85cc Speedway	55 kg
For 250cc Speedway	75 kg
For 500cc Speedway	77 kg
For 125cc Track Racing	60 kg
For 250cc Long Track	80 kg
For Long Track	82 kg
For Ice Racing	110 kg
For 500cc Track Racing Sidecars	115 kg
For 1000cc Track Racing Sidecars	180 kg

These are absolute limits and no tolerance is applied when the machine is checked before the practice/qualifying race/race.

The minimum weight of the verified motorcycle must not at any time be less than the minimum weight required.

A scale with a minimum resolution of 500g must be used (although 100g is recommended).

During the competition, motorcycles are weighed in the condition they leave the track after every heat (including the fuel).

19.01

A 1 % tolerance in the weight of the machine when checked <u>during or after</u> the race, in order to take into account the variability of the test conditions.

19.03

Seals must be fixed to the front of the main frame.

19.04

Weighing scales must have been certified by a National Institute within the period of 24 months before the event.

19.05

For Groups B1 and B2: a passenger must be carried at all competitions.

01.21 DESIGNATION OF MAKE

When two manufacturers are involved in the construction of a motorcycle the name of both must appear on the machine as follows:

- The name of the chassis manufacturer
- The name of the engine manufacturer

01.23 DEFINITION OF A PROTOTYPE

A prototype motorcycle is a vehicle which must conform to the safety requirements as required by the FIM Sporting Code and Appendices applicable to the type of competition for which it is to be used.

01.25 GENERAL SPECIFICATIONS

The following specifications apply to all vehicles of the groups indicated and to all types of competitions except where otherwise stated in the corresponding section of the FIM Sporting Code.

They should also be applied to all national competitions unless the FMNR (National Motorcycling Federation) has otherwise directed.

Further specifications for some competitions may also be required and these will be detailed in either the appropriate FIM Appendix or in the Supplementary Regulations for the competition in question.

Concerning material verification, in case of doubt, a sample or the part in question shall be taken and analysed at a Material Testing laboratory.

25.01 Use of titanium and light alloys

The use of titanium in the construction of the frame, the front forks, the handlebars, the swing-arm and swing-arm spindle, and front and rear wheel spindles is forbidden.

The use of light alloys for wheel spindles is also forbidden.

The use of titanium alloy nuts and bolts is allowed.

25.03 Carbon fibre

The use of carbon fibre reinforced materials is authorised (with the exception of handlebars and wheel rims).

25.04 Ceramic materials

The use of ceramic parts is forbidden (except for clutch disk).

25.05 Other equipment

The use of data recording devices and automatic electronic ignition is authorised. The use of any components or switches to enable a rider modify the ignition settings physically or manually during the race is forbidden.

No signal of any kind may pass between a moving motorcycle and any person, including radio and Bluetooth communication. The exception is for the signal from the time keeping transponder, automatic lap timing devices or from the approved onboard cameras (with prior written approval from the Championship Promoter/Organiser, which cannot be granted for helmet mounted cameras).

25.06 Number of cylinders

For all races (with the exception of 1000cc Track Racing Sidecars), only single cylinder engines are allowed.

25.07

If separate combustion spaces are used they must be connected by an unrestricted passage of minimum cross sectional area at least 50 % of the total inlet port area.

25.08

Carburettors only can be used. Any electronic tuning devices are forbidden.

01.26 DEFINITION OF A FRAME OF A SOLO MOTORCYCLE

The structure or structures used to join any steering mechanism at the front of the machine to the engine/gear box unit and to all components of the rear suspension.

01.27 STARTING DEVICES

Starting devices for the engine are not compulsory.

01.28 FUEL TANKS

The fuel tank and cap must be leak proof.

01.29 OPEN TRANSMISSION GUARDS

29.01

The primary transmission must have a proper guard as a safety measure; small holes (max 10mm) in the transmission/clutch guard are allowed for extra cooling.

Excessive cutting of the guard is not allowed. Cutting of the guard is only permitted to expose the clutch pressure plate and to allow adjustments to the clutch springs.

The guard must be conceived in such a way that under no circumstances the rider or the passenger can come accidentally in contact with the transmission/clutch parts. It must be designed to protect the rider from injuring his fingers.

An additional protective device must be provided to prevent a broken primary chain from flying upwards. This can be provided by either a fully enclosed steel chain guard. Alternatively, if a chain guard is made from plastic or from other material, then a steel bolt of 10 mm minimum diameter must be placed outside the bottom rear quadrant of the clutch sprocket (see Diagrams G/H/K). This bolt, if damaged, must always be completely replaced.

A guard/cover must be fitted to the countershaft sprocket (if it is exposed).

29.03

A protective guard must be fitted where the rear chain enters onto the rear wheel sprocket.

01.31 EXHAUST PIPES AND SILENCERS

Exhaust pipes and silencers must fulfil all the requirements concerning sound-level control.

Exhaust fumes must be discharged towards the rear but not in a manner as to raise dust, foul the tyres or brakes, or inconvenience the passenger (in case of sidecars), or any other rider.

NEW CONSTRUCTION REQUIREMENTS FOR SILENCERS FROM 01.01.2015

As of 01.01.2015, FIM announced the following new construction requirements for silencers in Track Racing (for all 500cc and 250cc single cylinder engines running on methanol including Ice Racing, except for 85cc and 125cc).

- All silencers used must be homologated by the FIM.
- The FIM silencer homologation consists of several sound tests. Every sound test will be made by using a conventional exhaust pipe and a modified exhaust

pipe (see description in Nr 1). Sound tests will be made with the FIM nominated official.

1. Exhaust pipe:

A single main exhaust pipe is prescribed with an external diameter of maximum 50 mm for 500cc motorcycles and 40 mm for 250cc motorcycles. An exhaust pipe may include external or internal sound suppression body (max diameter 50 mm or 40 mm for 500cc and 250cc motorcycles respectively/max length 250 mm) to reduce the sound level, welded securely on top and parallel to the exhaust pipe. Material is free. (Requirements to fix the exhaust pipe remain the unchanged.)

2. Silencer construction:

The silencer must be made as one complete, sealed unit without any removable parts. The silencer must be a mechanical type, using the position of permanently fixed pipes, baffles or plates to reduce the sound to the maximum permitted sound level.

Insulating material, for the sole purpose of reducing the external temperature of the silencer body, is permitted provided it is contained within a sealed chamber that has no contact with exhaust gas or the outside atmosphere.

The end of the silencer exhaust pipe, when fitted on the motorcycle, must be parallel to the central axis of the machine (tolerance 10°). The maximum length is 20 mm (including a rounded collar); the maximum internal diameter of the pipe exit is 45 mm (+ 2.0 mm tolerance). The end of the silencer must finish at a right angle and contain a rounded collar (min. 5mm/max. 10 mm).

Fixing points to attach a heat shield may be included.

3. Silencer length and location:

The position of the silencer is provided by the following limitations: the silencer/exhaust system shall not exceed the leading edge of the rear wheel when viewed from the side and leave space for the riders' foot. The silencer exit is behind the rider and within the rear tyre silhouette of the motorcycle when viewed from the side.

4. Maximum permitted sound level: 115 dB/A

All new silencer presented for approval shall not exceed the maximum permitted sound level of 115 dB/A.

The values already take into account the accuracy of the method, which is estimated to be of 3 dB/A by using the current sound test equipment.

No deductions for ambient temperature, pressure or altitude are allowed.

A Class 1/Type 1 sound meter is prescribed to make the sound tests.

Sound tests will be performed using the '2 meter max' method (see Art.01.79).

5. Engine RPM:

All silencers presented for homologation will be tested with an engine RPM level of 11.000 rpm to measure the sound limit produced by the combination of the exhaust and silencer.

6. Period of validity:

The use of FIM homologated silencer is mandatory. The period of homologation is 5 years (as long as the silencer remains original). See also the list of '2017 Track Racing Approved Products-Last updates' on www-fim-live.com.

Any new FIM homologated silencer shall be constructed according to these requirements and be within the maximum permitted sound level. A homologation fee will be applied.

31.01 FIM homologated silencers

Only homologated silencers with their year of production stamped will be accepted for Solo Motorcycles and Sidecars belonging to 250cc and 500cc Speedway, Ice Racing and Long Track. Any homologation will be valid for five years from the year of homologation.

Modifying the homologated silencer is not permitted on 250cc & 500cc Track Racing motorcycles. The only modification allowed to fit homologated silencers for use on 250cc Track Racing motorcycles, is by the use of an adapter between the end of the exhaust pipe and the inlet pipe of the silencer.

31.03 Construction requirements

The silencer must be made as one complete, sealed unit, without any removable parts.

31.03.1 The exhaust pipe must be fixed to the cylinder head and frame with a minimum of 3 clips (the point of fixture at the cylinder head is considered as one clip). The silencer must be fixed to the frame with at least one clip.

Additionally, a second flexible coupling must be fitted from the first third of the silencer to the frame. This second coupling should be a steel cable of at least 3 mm \varnothing or strong steel spring.

31.03.2 The outside diameter of the single exhaust pipe must not exceed 50mm and 40 mm for 500cc and 250cc motorcycles respectively and must be constant, in principle, over its entire length. However, the end of the exhaust pipe can be swaged out to fit into the silencer (max. diameter 50 mm).

The exhaust pipe may include a sound suppression system (with a max diameter 50 mm or 40 mm for 500cc and 250cc motorcycles respectively/max length 250 mm), may be added, welded securely on top and parallel to the exhaust pipe.

- 31.03.3 The outlet area of the silencer must remain constant over a length of 50mm and must not exceed 45mm internal diameter or an equivalent area and must not be perforated (no slots, holes, etc.).
- **31.03.4** The end of the exhaust pipe, over a minimum distance of 30mm, must be horizontal and parallel to the central axis of the solo machine (with a tolerance of \pm 10°).
- 31.03.5 The end of the pipe must be cut at a right angle. The end of the silencer must be cut at a right angle. The silencer end must be a rounded edge with a diameter of 5mm minimum. See Diagrams G, H, K and P.
- **31.03.6** Between the silencer and the tyre a maximum gap of 60mm (90mm for Ice Racing), with a tolerance of +/- 10mm), must not be exceeded (see Diagram P).
- **31.03.7** It is compulsory that all homologated silencers be fitted with a heat shield (guard) approved by the FIM, securely mounted on the exterior of the silencer, to give extra protection to riders in the event of close contact (In Ice Racing, the heatshield is recommended).

All FIM homologated silencers (starting with the 2015 models) shall be equipped with a heat shield (guard), provided by the manufacturer of the silencer or their supplier. All heatshields must be FIM certified.

31.04

The exhaust system must not extend beyond the outer circumference of the rear tyre, and must not end further forward than the centre of the rear wheel.

31.05

On a Sidecar motorcycle, the exhaust must discharge horizontally and towards the rear, at a maximum angle of 30° to the axis of the machine, and at the end must be of constant diameter over a distance of 30mm.

01.33 HANDLEBARS

33.01

The width of handlebars is:

85/125 cc: 250cc/500 cc Track Racing:

Ice Racing: All other:

Not less than 650 mm and not more than 850 mm. Not less than 700 mm and not more than 900 mm. Minimum: 700 mm, maximum width: 800 mm. Not less than 700 mm and not more than 900 mm.

33.02

The handlebars must be equipped with a protection pad on the cross bar. The handlebars without cross member must be equipped with a protection pad located in the middle of the handlebars, covering widely the handlebars clamps.

33.03

Handlebar clamps must be very carefully radiused and engineered so as to avoid any fracture points in the handlebar.

33.04

Exposed handlebar ends must be plugged with a solid material or rubber covered.

33.06

When hand protectors are used, these must be made of a shatter-resistant material and have a permanent opening for the hand.

33.07

Handlebars made of composite materials are not authorised.

33.08

Repair by welding of light alloy handlebars is prohibited.

33.09

Solid stops (when on full-lock, other than steering dampers) must be fitted. A steering damper cannot be used as a steering lock.

33.10

For Ice racing, the extremity of the left handlebar must be fitted with an integral steel ball of at least 28 mm in diameter. Clip-on handlebars consisting of two separate parts are forbidden.

33.11

For Track racing Sidecars, the minimum angle of rotation of the handlebar on each side of the centre line or mid position must be at least 40°. The steering must be effected only through the motorcycle front wheel and its steering fork. A steerable sidecar wheel is forbidden.

01.35 CONTROL LEVERS

35.01

All handlebar levers (clutch, brake, etc.) must be in principle ball ended (diameter of this ball to be at least 16 mm). This ball can also be flattened, but in any case the edges must be rounded (minimum thickness of this flattened part 14 mm). These ends must be permanently fixed and form an integral part of the lever. If the gear lever consists of a tube, then its edge must be rounded.

35.03

Each control lever (hand and foot levers) must be mounted on an independent pivot.

- **35.03.1** For Ice racing, a stop must provide a minimum clearance of 15 mm between the left hand control lever and the handlebar grip.
- **35.03.2** Gear and clutch levers must be positioned in such a manner that the rider does not need to change his position to operate them.
- **35.03.3** The lever must be mounted to swivel, so that at no time can the rider's fingers be trapped between the lever and the handlebars.
- **35.03.4** The end of levers when closed must not be situated wider than the furthest extremity of the handlebar. For Ice Racing, the end of the levers shall not exceed the end of the handlebars.

35.04

The brake lever if pivoted on the footrest axis must work under all circumstances, such as the footrest being bent or deformed.

01.37 THROTTLE CONTROLS

37.01

Throttle controls must be self closing when not held by the hand. The throttle operation (opening and closing) shall only be activated by mechanical cable from the twist grip directly attached to the throttle valve. Electronically controlled throttle valves are forbidden. All air intakes into the cylinder must pass through the throttle body. No other means allowing ambient air into the inlet track of the cylinder head are allowed.

37.02 Ignition cut-out switches

Solo and sidecar motorcycles must be equipped with a functional ignition kill switch or button mounted on either right or left side of handlebar (within reach of the hand while on the hand grips) that stops a running engine. The ignition cut-out switch may also be fitted on the handlebar, as close as practicable to the throttle.

The ignition cut-out must stop the engine immediately, by the simple action of pulling a lanyard or a non-elastic string (which must be as short as possible) attached to the rider's right wrist.

All other engine management switches and electrical connectors must remain covered or closed during riding.

01.38 REV LIMITER

All 250cc engines shall incorporate an ignition system with rev limiter. Such rev limiters must remain unmodified as delivered by the manufacturer. (including all modifications of the standard voltage). The rev limiter shall restrict the engine maximum rotational speed to 13'500 RPM. The rev limiter is also recommended for 500cc engines (mandatory as from 2020). It is recommended to use soft-cut rev limiters. The hard rev-limit must be set to 13,500 rpm. A soft limiter is recommended before the hard limiter.

01.39 FOOTRESTS

39.01

Footrests of motorcycles for Ice racing and all types of Solo Track racing shall be on the right hand side of the machine and must not exceed 320 mm in length measured from the centre line of the motorcycle (see Diagrams G, H and K).

39.03

For Track Racing Sidecars, the footrest on the opposite side to the Sidecar must be protected at the front by a crash bar connected to the frame, so that injury or damage to other participants is prevented. The footrest must be fitted at a height of at least 150 mm from the ground.

01.41 BRAKES

41.01

Brakes are not permitted on Track Racing motorcycles.

01.43 MUDGUARDS AND WHEEL PROTECTION

Motorcycles must be fitted with mudguards (the front one is not mandatory in Flat Track).

43.01

Mudguards must project laterally beyond the tyre on each side. Both front and rear mudguards must be made of flexible materials (e.g. solid and rigid plastics, composite materials) and the mudguards shall not cause any injuries when damaged.

43.03

For Speedway and Long Track, a front mudguard which follows the contour of the wheel, must extend at least 5° in front of a vertical line running through the bottom of the front fork steering stem axis and at least 200 mm from the same point towards the rear. A rear mudguard must extend at least 5° behind a vertical line running through the centre of the rear wheel axle.

If the distance from the rear wheel tyre surface and the rear end of the rear mudguard is greater than 35mm, an additional wheel protection must be fitted. The gap between the wheel and the wheel protection must not be larger than 35mm.

If a push bar is used, it should be made in one piece, of strong material which should not break under impact and must not protrude any higher than 35mm above the rear mudguard.

43.04

For Speedway: rear wheels, either laced with spokes, or cast, or welded, must be covered with a solid disc on the right hand side. A gap between the rim section and the disc shall not be larger than 10 mm. Sidecars must use a protective cover on front wheels which are cast or welded.

For Long Track, this protective disc is recommended.

43.06

For Track racing Sidecars, the mudguard of the rear wheel and the mudguard of the Sidecar must extend down at the rear to a maximum of 200 mm from the ground (see Diagram L).

43.07 Mudguards for Ice Racing

Mudguards must project laterally beyond the tyre on each side and the top half of the wheel (in circumference) must be completely covered (see Diagram H for dimensions).

The front mudguard should be made from composite materials. The material shall be of appropriate strength and design and not to break or collapse under impact. Where necessary this may be achieved by the incorporation of reinforcement (for example a tubular protection of continuous construction) fixed to the front suspension.

The guard must be properly fixed to the front suspension.

The mudguard and/or the associated protection required must be designed to extend down at the rear of the wheel to a maximum of 250 mm from the surface of the ice and at the front must extend down to a maximum of 200 mm from the ice surface (see Diagram H).

On both sides of the front wheel the front mudguard must also extend down to the wheel spindle so that the top half of the wheel and the tyre are completely covered.

The rear mudguard should be made of composite materials and extend down at the rear of the wheel to a maximum of 250 mm from the ice surface.

On both sides of the rear wheel the rear mudguard must extend down to a maximum of 100 mm from the wheel spindle so that the top half of the wheel and the tyre are completely covered.

Additionally, a guard must be fitted to provide protection in front of the rear wheel in order to avoid the left leg getting injured by spikes.

43.10

Protection from the Sidecar wheel and the rear wheel for the passenger must be provided down to the level of the Sidecar platform.

43.11

The outside of the Sidecar wheel must either be completely covered by a disc extending to the wheel rim, or, the Sidecar mudguard must extend downwards on the outside to the centre of the wheel spindle.

01.45 STREAMLINING

Streamlining is permitted.

Streamlining should be made of flexible materials (e.g. solid and rigid plastics, composite materials) and must not break under impact. Streamlining must not have any sharp corners and must be properly fixed to the motorcycle.

01.46 INCLINATION AND SUSPENSION OF MOTORCYCLES

The minimum angle of inclination for Ice racing machines is 68°.

01.47 WHEELS, RIMS AND TYRES (See Table 1)

All tyres will be measured mounted on the rim at a pressure of 1 kg/sq.cm (14 lb./sq.in); measurements are taken at a tyre section plane with a 90° angle with the ground plane.

47.02

Any modification to the rim or spokes of an integral wheel (cast, moulded, riveted) as supplied by the manufacturer or of a traditional detachable rim (other than for spokes, valve or security bolts) is prohibited.

The only exception made is for tyre retention screws sometimes used to prevent tyre movement relative to the rim. If the rim is modified for these purposes, bolts, screws, etc., must be fitted.

47.03

Tyres must be inflated / filled by air only. No other substance shall be used to increase overall weight. Balancing weights only may be added and attached only to the rim or spokes.

01.49 TYRES FOR 250cc/500cc SPEEDWAY AND TRACK RACING SIDECARS (See Diagrams G bis)

49.01

The overall width of the rear tyre must not exceed 100 mm (O).

49.02

The tread depth (A) must not exceed 8 mm measured at right angles to the face of the tread. All blocks in the same circumference must be of the same depth.

49.03

The space between the blocks must not exceed 9.5 mm across the tyre (B) or 13 mm in a circumferential direction (C).

49.04

The space between shoulder blocks (D) must not exceed 22 mm.

49.05

The space across the tread (E) must not extend completely across the tyre measured at right angles to the wall of the tyre, unless broken by a block.

49.06

All tread block (with the exception of the shoulder) must be nominally rectangular with sides parallel with or at right angles to the tyre axis (tyre must have same appearance when reversed and conform in principle with Diagram G bis).

49.07

The tyre surface must not be fitted with any subsequently mounted elements such as anti-skid spikes, special chains, etc.

49.08

All tread blocks (shoulder and main) may be laminated by the manufacturer with a maximum of 3 X 0.5 mm wide slots (sipes) per block, in the original mould.

Subsequent tyre modification(s) of any type are not permitted under any circumstances. (Tyres may not be treated by chemicals, tyre warmers or any other means, which may alter the shape, minimum Shore hardness, construction or other characteristics).

49.09

For the front tyre, the only restriction is the overall width which is limited to 80 mm maximum.

49.10

Rear tyres must have a minimum Shore hardness of 70 (±2) at 20°C.

49.11

The overall width (Art. 49.01) and the Shore hardness (Art. 40.10) of the rear tyres must be measured through a TUV laboratory or a similar Institute. The manufacturer shall send a sample of the rear tyre to the FIM and the FIM will take care of sending the sample to the laboratory. Depending on the results of the tests, the FIM shall issue a homologation number. The manufacturer will then engrave this number of the tyre mould: FIM/XX + Year of homologation.

The FIM reserves the right to take rear tyres from the race and perform post-homologation controls.

49.11

The rear tyre must be measured mounted on a rim, type WM 3 - 2.15 x 19" rim.

01.50 TYRES FOR 250cc/500cc LONG TRACK

50.01

The dimension of the rear tyre for long track must have a rim diameter of 22" and a maximum width of 100 mm.

The tread depth (A) must not exceed 11 mm measured at right angles to the face of the tread. All blocks in the same circumference must be of the same depth (see Diagram G bis).

50.02

There is no restriction on the size or type of the front tyre.

50.03

The tyre delivered by the manufacturer must not be subsequently altered or cut.

01.51 TYRES FOR ICE RACING

51.01

The tyre must be of special design.

51.02

The tyre's surface must have anti-skid spikes. These spikes must ensure safe and fully controllable driving on ice.

51.03

Spikes shall be made from tempered steel only.

The maximum length of the spike, measured from the flat top surface of the fastening plate (washer): 28 mm.

Maximum thickness of the fastening plate (washer): 6 mm.

Minimum diameter of the top of the fastening plate: 15 mm and must be flat.

Maximum diameter on the base of the fastening plate: no limit.

The tubular gauge must have a maximum internal diameter (ID) of: 15 mm (unchanged).

51.04

No spikes shall exceed through a line, the vertical tangent on the extreme right hand side of the tyre.

51.05

The front tyre must have a maximum width of 100 mm and be fitted to a wheel rim of maximum diameter 23".

51.06

The rear tyre must have a maximum width of 100 mm and be fitted to a wheel rim of maximum diameter 21".

01.52 WHEELS, RIMS AND TYRES FOR TRACK RACING SIDECARS

52.01

Front wheel:

Minimum rim diameter: 18"

- Minimum diameter wheel spindle: 15 mm tempered steel shaft permitted only
- Minimum diameter of spokes: 3,5 mm M4, steel construction
- Spoke lacing must cross twice

Rear wheel:

- Min. rim diameter: 18" (19" for 500cc Sidecars). Max. rim diameter: 22"
- Minimum diameter wheel spindle: 17 mm, tempered steel shaft permitted only
- Minimum diameter of spokes: 4 mm, M4, steel construction
- Spoke lacing must cross twice
- Maximum tyre width: 100 mm (for 500cc Sidecars only)

Sidecar wheel:

- Min. rim diameter: 16"
- Minimum diameter wheel spindle: 25 mm, tempered steel shaft permitted only
- Minimum diameter of spokes: 4 mm, M4, steel construction
- Spoke lacing must cross twice

52.03

Spindle sleeves must be secured by supplementary self-locking nuts, e.g. nyloc or castle nuts with split pins.

52.04

The minimum width between the wire spoke flanges at the hub must be 75 mm (see Diagram 1). The spoke holes must be countersunk on both sides. Plastic hubs are forbidden.

52.05 Sidecar wheel

- **52.05.1** Maximum wheel inclination of 30°, measured from the vertical to the inside (controlled by angle measuring instrument and spirit level).
- **52.05.2** Position: One-sided wheel spindle diameter of 25 mm at the point of the highest moment of deflection; tempered steel (see Diagram 2), or with a diameter of 15 mm if supported on both sides of the wheel.

The Sidecar wheel spindle must not be welded in position. It must be screwed on, for example, by a collar or clamp, with at least three M8 screws.

The minimum length of the clamp is 100 mm. A protective device must be provided to ensure against the loss or failure of the clamp. The construction of the clamp must be fixed to the main tube of the Sidecar frame.

The wheel bearing must be self-locking, e.g. nyloc or castle nut with split pins.

52.09

There is no restriction for the size or type of the front or Sidecar tyres. The tyre tread pattern must remain as designed by the manufacturer.

01.53 ADDITIONAL SPECIFICATIONS FOR 500cc SIDECARS

For a more detailed indication, please refer to Diagrams 1,2,3,4.

53.01 Sidecar construction

The Sidecar must be fixed to the motorcycle in at least three points, if it is not an integral part of the chassis.

Hinged/pivoted Sidecars are strictly forbidden.

The angle of inclination of the motorcycle chassis, with respect to the vertical line to the ground, must not exceed 15 degrees, and the Sidecar wheel must not exceed 30 degrees (refer to Diagram 4).

There must be no movement on any part of the Sidecar fixing points. If the angle of the inclination is changeable, it must be locked in such a way that it is completely secured and not just clamped in position.

The fuel tank and oil tank must be securely mounted and positioned behind the steering head.

53.03 Wheel spindles and headstock bolts

These fixtures must be of a solid construction and not drilled or lightened. They must be fitted with either a self-locking nut or split pin to ensure that the fixing does not become loose or come apart during racing.

53.04 Front forks

The front forks of the motorcycle must be securely fitted to the headstock using a headstock spindle of minimum 14mm diameter.

53.05 Steering

The steering of the front wheel must be via 'leading link' front forks, with the wheel supported equally each side (long or short leading link type). All other types of front wheel steering and suspension are forbidden.

53.06 Drive

The drive shall be transmitted to the ground only through the rear wheel of the motorcycle.

53.07 Rear wheel and Sidecar wheel offset

The distance between the tracks left by the centre lines of the rear motorcycle wheel and the Sidecar wheel must be at least 800 mm and must not exceed 1100 mm.

53.08 Wheel protection

For Sidecars, the rear wheel and the Sidecar wheel must be covered or protected with a solid material

53.09 Wheel displacement

To reduce the torque in the steering, a maximum displacement of 75 mm is permitted between the front and the rear wheel.

53.10

The outside Sidecar wheel shall be provided with a protective horizontal steel tube (minimum tube diameter: 22 mm), fixed at the same height as the Sidecar spindle. No component shall protrude beyond this protective tube.

53.11 Sidecar dimensions

The minimum dimensions of a Sidecar available for passenger accommodation are:

Length: 1 000 mm - Width: 400 mm.

53.12

The minimum ground clearance at the front edge of the Sidecar platform is 150 mm. The ground clearance of a laden Sidecar (with a rider and passenger) must not be less than 100 mm at any point.

53.13 Engine position

The position of the engine is optional, except that it must be positioned in front of the rear wheel.

The centre line of the engine corresponds to the crankshaft axis (for longitudinal engines) and to the centre line of the cylinders block (for transverse engines). The centre line of the engine shall not exceed more than 160 mm beyond the centre line of the rear wheel of the motorcycle.

If the engine and gearbox are mounted on plates, the minimum thickness of the Albased alloy engine plates must be 8 mm.

53.14 Carburettor

The maximum diameter of the carburettor induction tract will be of 38 mm (refer to Diagram 4).

53.15 Handlebars

Handlebars must be firmly secured to the forks. They must be at a height above the mid-point in the seat.

The motorcycle must have a steering head which must be fitted like the handlebar, and must not be attached to the unsuspended part of the front wheel suspension.

53.16 Rider's seat height

The minimum height of the rider's seat shall be 400 mm, measured from the ground in a fully loaded (e.g. with rider and passenger) position.

53.17 Exhaust system

The exhaust system must not extend beyond the outer circumference of the rear tyre, and must not end before the centre of the rear wheel spindle.

The motorcycle exhaust system must be securely fixed at four points – the point of fixture at the cylinder head is considered as one point.

The silencer must be fitted to the frame with at least one fixing (refer to Diagram 3).

Additionally a second flexible fixing must be fitted from the first third of the silencer to the frame. This second flexible fixing should be a steel cable of at least 3 mm diameter or a strong steel spring. The silencer must be of a type that is currently listed within the FIM Technical rules.

The silencer must be fitted with a suitable heat shield.

01.54 ADDITIONAL RULES FOR 1000CC TRACK RACING SIDECARS

54.01 Definition

- **54.01.1** To be deemed as eligible for competition in sidecar events on track racing circuits, the machine shall be in conformity with the following requirements:
- **54.01.2** The motorcycle must have three rolling wheels. The sidecar wheel must be on the left of the machine. The drive shall be transmitted to the track surface through the rear wheel of the motorcycle.
- **54.01.3** The motorcycle must at all time carry a driver and a passenger.
- **54.01.4** Brakes are not permitted.
- **54.01.5** Rear wheel suspension is optional.
- **54.01.6** The passenger must sit astride the motorcycle.
- **54.01.7** The motorcycle shall always race in a clockwise direction.

54.02 Dimensions

- **54.02.1** The overall length from leading edge of the front tyre to outside of the rear mudguard must not exceed 2600 mm.
- **54.02.2** The overall width must not exceed 1500 mm.
- **54.02.3** The wheelbase, measured from the centre of the front spindle to the centre of the rear spindle, must measure between 1280 mm and 1800 mm.
- **54.02.4** The wheel track, measured between the centre lines of the track left by the rear and sidecar wheels, shall be a minimum of 800 mm and a maximum of 1100 mm.
- 54.02.5 The front and rear wheel must be aligned as such that the centre line of the tracks made by the motorcycle is proceeding directly forward, must be no further apart than 75 mm.
- **54.02.6** The width of the running board on the right of the motorcycle must not exceed 400 mm.
- **54.02.7** The angle of inclination of the main body of the motorcycle must not exceed 10° degrees from the vertical.
- **54.02.8** The minimum ground clearance at any point of the sidecar shall be 75 mm unloaded.

54.03 Engine

The engine capacity shall not exceed 1000cc. Engines may be bored up to 1045cc (no further tolerance).

54.04 Minimum weight: 180kg.

54.05 Fuel, Oil and Coolants

Methanol or unleaded fuel, of a commercial make, is the only permitted fuel. The use of octane boosters is forbidden.

On liquid engines, an overflow pipe must direct any overflow coolant away from the rider and passenger and into a catch tank.

For environmental reasons, the rider/team/mechanic must at all times place a receptive container or an environmental mat under the motorcycle to catch waste oil and coolants, etc., when working in the pit-area during an event.

- **54.05.1** The use of fuel additives is prohibited, with the exception of oil for two stroke engines.
- **54.05.2** Fuel injection is permitted.

54.05.3 Fuel tanks must be constructed of a material that neither shatter or splinter upon impact, and must be mounted to the rear of steering headstock.

54.06 Exhaust systems

54.06.1 Exhaust pipes and silencers may be of a "baffle" or "absorption" type and must fulfil the requirements concerning noise control.

An exhaust extraction (megaphone types) effect must not be caused by the positioning of any tapered, conical or other shaped parts.

54.06.2 The exhaust pipe must be fixed to the cylinder head and frame with a minimum of three (3) clips (the point of fixture at the cylinder head is considered as one clip). The silencer must be fixed to the frame with at least one clip.

Additionally, a second flexible coupling must be fitted from the first third of the silencer to the frame (steel cable of at least 3 mm \varnothing for reasons of safety) or a solid steel spring.

- **54.06.3** Exhaust fumes must be discharged towards the rear but not in a manner as to raise dust, foul the tyres, or inconvenience a passenger, if there is one, or any other riders.
- **54.06.3** The entire exhaust system must be contained within the fairing, to ensure that the exhaust system cannot come in contact with any rider, passenger, or motorcycle.

54.07 Wheels, Rims and Tyres

54.07.1 The only permitted rear tyre are the FIM Homologated Speedway tyres.

The rear tyre must be marked (by the Technical Steward).

Front tyre and sidecar tyre must be of a Trial or Enduro type pattern.

Maximum sizes for rear wheel rim: 5.00"x19"

- **54.07.2** The sidecar wheel diameter must be between 16 and 19 inches, and must camber inwards.
- **54.07.3** The inside of spoked, cast or welded wheels must be covered with a disc or a shield.
- **54.07.4** The sidecar wheel can be mounted with plates on both sides, in which case the spindle diameter is min.12 mm. If the sidecar wheel is mounted with a bracket on one side, the spindle diameter is min.20 mm.
- **54.07.5** The rear and front wheel must be fitted with knockout spindles. The use of light alloys and titanium in the manufacturing of wheel spindles is forbidden.

54.08 Sidecar Platform

- **54.08.1** If the sidecar platform is not an integral part of the frame, the platform must be rigidly fixed to the motorcycle in at least four places.
- 54.08.2 Any space between the sidecar platform and the rear wheel of the motorcycle must be covered to ensure that the passenger's hands and feet cannot be trapped in the driving chain or the rear wheel.
- **54.08.3** The sidecar wheel must be contained within a continuous 25 mm horizontal crash bar, fixed rigidly to the sidecar platform at sidecar floor height.

Any open area in the sidecar platform inside the continuous crash bar, and on the running board on the near-side, must be filled with a suitable material to prevent either the rider or passenger from trapping their feet.

54.09 Dirt Deflectors, Mudguards, Fairings

- **54.09.1** A dirt deflector is compulsory and must be homologated by the FIM. See Art. 58.03.1 for dirt deflector details.
- **54.09.2** The Dirt Deflector arm must be positioned to ensure that the blade and flap are correctly positioned behind the rear tyre.
- **54.09.3** The rear mudguard must be fitted and extend from the rear seat to a maximum of 150 mm from the ground with the sidecar occupied or with ballast.
- **54.09.4** The outside of the sidecar wheel and tyre must be covered by a non-rotating shield or fairing. This fairing must be securely fixed to the sidecar and outside of the crash bar.
- 54.09.5 All fairings and nose cones must be constructed of fibreglass, plastic, or similar material. They must be smooth, free of any sharp or protruding edges, and must not provide a danger to any other competitor. The minimum clearance between streamlining and the ends of the handlebars or their attachments is 30 mm with the front wheel in any position. No aero foils or similar devices are permitted.
- **54.09.6** No part of any nose cone or fairing may extend beyond a vertical line drawn through the leading edge of the front tyre. No part of the sidecar fairing may extend beyond a vertical line drawn at a tangent to the rear edge of the back tyre.

54.10 Frame

The use of titanium and composite materials in the construction of a frame and swing-arm is completely forbidden

54.11 An efficient steering damper must be installed.

01.55 NUMBER PLATES

55.01 Individual Speedway World Championship Grand Prix

For the Speedway Grand Prix machines, the number must be displayed on both sides of the motorcycle.

Each number must be marked in such a manner as to be clearly visible and must not be masked by any part of the motorcycle or by the rider when seated in the driving position.

The numbers must fit in the space between the upper part of the rear sub-frame, the bottom edge of the rear mudguard and the lifting handle.

The figures must be clearly legible and like the background must be painted in matt colours to avoid reflection from light. The minimum dimensions of the figures being:

Height of figure:

120 mm

No other number markings on a motorcycle liable to cause confusion will be allowed and must be removed before the start of a competition.

55.02 For Ice Racing

For Ice Racing World Championship Events:

The number must be displayed on the front of the motorcycle.

For Ice Racing Final Series:

The number must be displayed on the front and on the front mudguard of the motorcycle.

55.03 Long Track & Track Racing World Championship

The number must be displayed on the front and on both sides of the motorcycle.

Each number must be marked in such a manner as to be clearly visible and must not be masked by any part of the motorcycle or by the rider when seated in the driving position.

The figures must be clearly legible and like the background must be painted in matt colours to avoid reflection from light.

The minimum height of the number figures must be 120 mm.

55.04 Sidecars

The number must be displayed on the front and at least one side of the vehicle (right side for 500cc and left side for 1000cc).

Each number must be marked in such a manner as to be clearly visible and must not be masked by any part of the motorcycle or by the rider when seated in the driving position.

The figures must be clearly legible and like the background must be painted in matt colours to avoid reflection from light.

The minimum height of the number figures must be 150 mm.

The English form for numbers must be used. That is single vertical line for the "one" and a simple sloping line without a horizontal line for the "seven".

All other number markings on a motorcycle liable to cause confusion with the number must be removed before the start of a competition.

55.12 Number Plate Colours

The colours must be matt, following the RAL colour table, i.e.:

Black	9005
Blue	5010
Yellow	1003
Red	3020
Green	6002
White	9010

- **55.12.1** For Long Track: yellow background, black numbers.
- **55.12.2** For 1000 cc Sidecars: black background, white numbers.
- **55.12.3** For 125cc Track Racing motorcycles: green background, white numbers.
- **55.12.4** For 250cc Long Track: blue background, white numbers.

55.13

In case of a dispute concerning the legibility of numbers, the decision of the Technical Steward will be final.

01.56 OIL CATCH TANKS

All motorcycles with a closed oil system must be equipped with an oil catch tank with a minimum volume of 300 cc to be fitted over the breather pipe on the engine.

All motorcycles with a total loss oil system must be equipped with an oil catch tank with a minimum volume of 300 cc to be emptied after each heat or race.

01.58 SPECIFICATION FOR TRACK RACING MOTORCYCLES

58.01 General

Machines must be fitted with a single cylinder 4-stroke engine with a maximum capacity of 250cc or 500 cc, 4 valves maximum, fitted with one (1) carburettor with a diameter of 34 mm and one spark plug. For 500 cc Sidecars, a diameter of 38 mm is compulsory.

58.02 Carburation instruments

A section of the carburation instrument induction tract must have a constant, circular section with a diameter of 34 mm (+ 0.1 mm). For 500cc Sidecars the diameter is 38 mm (+ 0.1 mm). Only one (1) single fuel nozzle is permitted. No other additions are permitted in the air induction tract.

On the air intake side, this circular section will be measured from the slide/throttle valve edge over a minimum length of 5 mm.

On the engine side, this circular section will be measured from the slide/throttle valve edge, over a minimum length of 25 mm.

On the engine side, an additional hole (maximum diameter 6 mm) is permitted to be used for engine starting purposes (choke). (See Diagrams G, H, K, L)

For two-valve engines:

An additional jet and/or an additional hole (maximum diam. 2 mm) on the engine side is authorized to improve the engine's response at lower rpm.

58.03 Dirt Deflector

Dirt deflectors are compulsory in 250cc/500cc Speedway, Long Track, Track Racing and Sidecars.

All dirt deflectors must be homologated by the FIM.

58.03.1 Dirt Deflector-Specifications

The dirt deflectors used must be within these specifications and must be fitted to the machine and presented at the technical control.

- **58.03.2** The dirt deflector arm(s) and pivot mechanism must be constructed of the highest grade materials, permitting minimal distortion and maximum durability under all riding conditions.
- **58.03.3** The dirt deflector flap holder must be constructed of a non-metallic material (except for Longtrack and Sidecars).

The dirt deflector 'flap' must be easily replaceable and constructed of a resilient, non-metallic material. The dirt deflector flap must remain effective under all track surface and wind conditions.

The dirt deflector flap must be shaped and positioned in such a way that the distance of the upper flap edge to the complete tyre tread width is 18 mm (+/-5 mm). The opposite lower edge shall be 35 mm maximum from the track surface over an equal distance.

Outside of this centre section, the deflector flap lower edge may slope up to a maximum of 50 mm above the track surface.

58.03.4 The deflector flap must be set at an angle, between 30° degrees and 50° degrees maximum (depending on the FIM homologated design) to the track surface, measured on the longitudinal centre line of the machine.

A manufacturer must show the designed angle on any published instruction. The permitted fitting tolerance on the designed angle is +/- 5° (degrees) (see also Art. 58.03.9 and Diagram S).

58.03.5 The deflector flap must not be less than 250 mm and not more than 300 mm in overall width. The flap centre must be positioned within a 10 mm off-set to the left of the tyre centre line, in the normal riding position.

The flap holder must not be less than 100 mm and not more than 160 mm in overall width.

- **58.03.6** No part of the dirt deflector shall be more than 75 mm behind the vertical tangent to the rearmost point of the tyre when fitted in the normal operating position.
- **58.03.7** The dirt deflector arm(s) must be able to pivot a minimum of 25° (degrees) in an upward direction to allow safe operation when the front wheel lifts.
- **58.03.8** Any pivot arrangement must have its centre of rotation a maximum of 70 mm from the rear wheel axis.
- **58.03.9** A mechanism must maintain constant function of the pivot arrangement and be able to return the dirt deflector 'flap' to its normal operating position with minimal delay.

To measure the tension provided by the mechanism of the dirt deflector, a vertical balance shall be used to measure an equivalent minimum pre-load of 2.5 kg for dirt deflectors used in Speedway and an equivalent minimum pre-load of 8 kg for dirt deflectors used for Long Track, Track Racing and 1000c Sidecars.

The vertical balance must be attached to the outer edge of the dirt deflector flap in line with the centre of the rear tyre.

58.03.10 All measurements are taken with the machine in a vertical position, with the tyres normally inflated without a rider.

58.03.11 The complete dirt deflector must be homologated by the FIM. The manufacturer must supply drawings and photographs of the dirt deflector at the time of homologation. The manufacturer must engrave on each dirt deflector: FIM DD/Year/Homologation number (issued by the FIM).

The FIM reserves the right to sample dirt deflectors at any time to compare with the original homologated dirt deflector.

The inter-face of the dirt deflector may be altered to allow a correct assembly to a particular frame construction; however the dirt deflector must retain its normal function.

Subsequent to FIM homologation, the dirt deflector's design (i.e. flap, flap-holder, arm(s) or pivot point) must not be altered in any way. The only changes allowed are engineering and/or production enhancements, by written document to the FIM.

58.04 Carburettor

The carburettor must be fitted with an efficient cartridge type air filter.

01.59 SPECIFICATION FOR ICE RACING MOTORCYCLES

Only 2-valve engines are allowed.

01.63 FUEL AND OIL METHANOL. GASOLINE AND LUBRICANT

All four stroke single cylinder engine machines must use pure methanol, with the exception of 'Flat Track', 85cc, 125cc motorcycles and Sidecars. All other machines must use unleaded petrol as defined in Art. 63.01.

All motorcycles must be fuelled with unleaded petrol, as this term is generally understood.

All riders/teams must declare to the FIM Technical Steward the make and type of fuel to be used during practices and race(s), upon presentation of the riders' motorcycle(s) at the initial Technical Verifications. See also: Art. 63.04.2 Race fuels

Any infringement of the fuel specifications will automatically result in the exclusion of the competitor from the entire meeting (see also Sporting Code Art. 140.1). The result of the competitors' fuel sample analysis (A or B Sample) more favourable to the competitor will be taken into account (See also Art. 63.05.3).

If the fuel available locally for the event is not of a sufficient quality for use by competitors, the FMN of the organising country must ask the FIM for a waiver

in order to enable the use of fuel not corresponding to the characteristics defined above.

All possible measures must be taken to prevent the possible loss of waste oil so that it does not inconvenience a following rider.

- 63.01 Physical properties for unleaded fuel
- 63.01.1 Unleaded petrol must comply with the FIM specification.
- 63.01.2 Unleaded petrol (incl. E10) will comply with the FIM specification if:
 - a) It has the following characteristics:

All Speedway, Long Track and Sidecar 250cc and 500cc engines must use pure methanol.

Flat track engines must use

- unleaded gasoline (from public pump station or race type) OR
- a mixture of unleaded gasolines OR
- a mixture of unleaded gasoline(s) and lubricant in the case of 2-stroke engines.

All other engines must use

- methanol OR
- unleaded gasoline (from public pump station or race type) OR
- a mixture of unleaded gasolines OR
- a mixture of unleaded gasoline(s) and lubricant in the case of 2-stroke engines.

The unleaded gasoline or the mixture of unleaded gasolines used must comply with the FIM specifications as set out in Art. 63.01.

The mixture of unleaded gasoline(s) and lubricant must comply with the FIM specifications as set out in Art. 63.02.

Riders/teams must declare to the FIM Technical Director (or the FMNR Chief Technical Steward when there is no FIM Technical Director appointed) the make and type of gasoline to be used during practices and race(s), upon presentation of the rider/team's motorcycle(s) at the initial Technical Verifications. They are also recommended to provide a certificate issued by the gasoline company which certify that the gasoline has been tested and is in conformity with FIM specifications.

Gasoline companies which supply 'race' gasolines (gasolines other than those obtained at public pump stations) to participating teams/riders must test their gasoline at Intertek Schlieren (Switzerland) against all the FIM specifications set out in Art. 63.01.

Providing the gasoline is within the FIM specifications, a certificate containing a test report and batch number will be issued to the fuel company.

The gasoline company shall be able to provide a copy of such certificate to their client rider/teams before they take part in a race.

Contact for fuel analysis: fimfuels@intertek.com.

A list of gasolines which are in conformity with FIM specifications will be published by FIM on the FIM website.

Furthermore, in the cases in which only gasoline from the appointed supplier is permitted (for a specific event or the entire World Championship, Prize or Cup), the aforementioned gasoline shall have been previously tested in a FIM appointed laboratory in order to test its conformity with the FIM specifications as set out in Art. 63.01:

- in case of conformity, a certificate of conformity (including test report and tested batch number) shall be available and Art. 01.63 applies in case of controls for the riders/teams;
- in case the conformity is not achieved, the FMN of the organising country/the Organiser/the Promoter shall ask the FIM for a waiver in order to enable the use of gasoline not corresponding to FIM specifications. If the waiver is granted, the riders/teams will be responsible for using the gasoline provided without changing its composition. Controls may be carried out by FIM.

63.01 FIM specifications for unleaded gasolines or mixtures of unleaded gasolines

The following specifications are set for unleaded gasoline or the mixture of unleaded gasolines:

a) The following properties shall be within the following thresholds (for each property, the relative test methods to be used for the measurement are indicated):

Property	Units	Min.*	Max.*	Test Method
RON		95.0	102.0	EN ISO 5164 or
1011		33.0	102.0	ASTM D2699
MON		85.0	90.0	EN ISO 5163 or
IVIOIN		05.0	90.0	ASTM D2700
Ovygon (includes 10%				EN ISO 22854 ¹ or
Oxygen (includes 10%	% (m/m)		3.7	EN 13132 or
ethanol allowance)				elemental analysis
Nitrogon	9/ (m/m)		0.2	ASTM D 4629 ² or
Nitrogen	% (m/m)		0.2	ASTM 5762
				EN ISO 22854 or
Benzene	% (V/V)		1.0	ASTM D6839 or
				ASTM D5580
Vapour pressure (DVPE)	kPa		100.0	EN 13016-1 or
vapoui piessuie (DVPE)	וארמ		100.0	ASTM D5191

Lead	mg/L		5.0	ICP-OES or AAS
Manganese	mg/L		2.0	ICP-OES or AAS
Density at 15°C	kg/m ³	720.0	785.0	EN ISO 12185 or ASTM D4052
Oxidation stability	minutes	360		EN ISO 7536 or ASTM D525
Sulphur	mg/kg		10.0	EN ISO 20846 or ASTM D5453
Distillation:				EN ISO 3405 or ASTM D86
E at 70°C	% (V/V)	20.0	52.0	
E at 100°C	% (V/V)	46.0	72.0	
E at 150°C	% (V/V)	75.0		
Final Boiling Point	°C		210	
Residue	% (V/V)		2.0	
Appearance	clear, bright and visually free from solid matter and undissolved water			Visual inspection
Olefins	% (V/V)		18.0	EN ISO 22854 or ASTM D6839
Aromatics	% (V/V)		35.0	EN ISO 22854 or ASTM D6839
Total diolefins	% (m/m)		1.0	GC-MS or HPLC
Oxygenates:				EN ISO 22854 ¹ or EN 13132
Methanol	% (V/V)		3.0	The only oxygenates
Ethanol	% (V/V)		5.0	permitted are paraffinic
Ethanol (E10)	% (V/V)	5.0	10.0	mono-alcohols and
Isopropanol	% (V/V)		12.0	paraffinic mono-ethers
Isobutanol			15.0	(of 5 or more carbon
tert-Butanol	% (V/V)		15.0	atoms per molecule)
Ethers (C5 or higher)	% (V/V)		22.0	with a final boiling point below 210°C.
Others	% (V/V)		15.0	DEIUW Z IU G.

¹ In cases of dispute EN ISO 22854 will be the reference method.

- b) The total of individual hydrocarbon components present at concentrations of less than 5% (m/m) must constitute at least 30% (m/m) of the fuel. The test method will be GC-FID (gas chromatography-flame ionisation detector) and/or GC-MS (gas chromatography-mass spectrometry).
- c) The total concentration of naphthenes, olefins and aromatics classified by carbon number must not exceed the values given in the following table:

² In cases of dispute ASTM D 4629 will be the reference method.

^{*}All reported min. and max. thresholds do not include the tolerance, which needs to be calculated in accordance with ISO 4259 and taken into account to correct the min. and max. thresholds.

% (m/m)	C4	C5	C6	C7	C8	C9+	
Naphthenes	0	5	10	10	10	10	
Olefins	5	20	20	15	10	10	
Aromatics	-	-	1.2	35	35	30	

Bicyclic and polycyclic olefins are not permitted. The fuel must contain no substances which are capable of exothermic reaction in absence of external oxygen.

d) Lead replacement petrols, although basically free of lead, are not an alternative to the use of unleaded petrol. Such petrols may contain unacceptable additives not consistent with the FIM Fuel Regulations.

63.01.3 Ethanol E85 will comply with the FIM specification if:

a) It has the following characteristics:

Property	Units	Min.	Max.	Test Method
RON		95.0	110	EN ISO 5164
MON		85.0	100	EN ISO 5163
Vapour pressure (DVPE)	kPa	35.0	100.0	EN 13016-1
Lead	mg/L		1.0	ICP-OES
Manganese	mg/L		1.0	ICP-OES
Oxidation stability	Minutes	360		EN ISO 7536
Culmhur	ma/ka		10.0	EN ISO 20846 or
Sulphur	mg/kg		10.0	2088 4
Ethanol + higher	% (V/V)	75		EN 13132 or 14517
alcohols	70 (V/ V)	10		or EN ISO 22854
Higher alcohols (C3-C8)	% (V/V)		2.0	EN 13132 or 14517
Methanol	% (V/V)		1.0	EN 13132 or 14517
Ethers (5 or more C	% (V/V)		5.2	EN 13132 or 14517
atoms)	70 (V/ V)		3.2	EN 13132 UL 14317

63.02 Mixtures

Modification of the basic fuel composition by the addition of any compound is strictly forbidden. This restriction also applies to the lubricant, which must not change the composition of the fuel fraction when added to the fuel.

Furthermore, as for the fuel, the lubricant must not contain any nitro-compounds, peroxides or any other engine power boosting additives.

The lubricant must in no way contribute to an improvement in fuel performance; therefore, some limitations have been set for the following criteria:

1. Distillation: distilled at 250°C: max 10% (m/m) according to simulated Distillation (through GC).

- 2. Absence of anti-knock agents (lead, manganese, iron): 10 mg/Kg max. Method ICP-OES.
- 3. For mixtures containing unleaded petrol (included E10), the maximum thresholds for RON and MON of the mixture are the following:

Property	Max.	Test Method
RON	102.0	EN ISO 5164 or ASTM D2699
MON	90.0	EN ISO 5163 or ASTM D2700

4. For mixtures containing ethanol (E85), the maximum thresholds for RON and MON of the mixture are the following:

Property	Max.	Test Method
RON	110	EN ISO 5164
MON	100	EN ISO 5163

5. Density at 15°C: between 690 and 815 kg/m³.

63.02 FIM specifications for mixtures of unleaded gasoline(s) and lubricant

The lubricant

- must not change the composition of the gasoline fraction when added to the gasoline;
- must not contain any nitro-compounds, peroxides or any other engine power boosting additives;
- must in no way contribute to an improvement in overall performance;
- during the distillation up to 250°C, must not show a reduction in mass by evaporation of more than 10% (m/m) (test method: simulated distillation GC);
- must contain a max. content of anti-knock agents (lead, manganese, iron) of 10 mg/Kg (test method: ICP-OES).

Moreover, the following specifications are set for the mixture of unleaded gasoline(s) and lubricant:

a) The following properties shall be within the following thresholds (for each property, the relative test methods to be used for the measurement are indicated):

Property	Unit	Min.	Max.	Test Method
RON			102.0*	EN ISO 5164 or
KON			102.0	ASTM D2699
MON		00.0*		EN ISO 5163 or
WON			90.0*	ASTM D2700
Density at 15°C	kg/m³	690**	815**	EN ISO 12185 or
Density at 15°C	kg/III	090	013	ASTM D4052

*Reported min. and max. thresholds do not include the tolerance, which needs to be calculated in accordance with ISO 4259 and taken into account to correct the min. and max. thresholds.

** Min. and max. thresholds do include the tolerance.

63.03 Air

Only ambient air may be mixed with the fuel as an oxidant.

63.04 Primary Tests

63.04.1 The FIM may require tests of fuels to be administered before, or at the time of delivery to, an event at which such fuels are to be used.

63.04.2 Fuel companies which supply 'race' fuels (fuels other than those obtained at public fuel stations) to participating teams/riders must submit 10 litres (2 x 5 L) to the laboratory appointed by the FIM for analysis in accordance with the specification.

Providing the fuel is within the specification, a certificate containing a test report and batch number will be issued to the fuel company.

The fuel company must provide a copy of such certificate to their client rider/teams before they take part in a race.

Contact for fuel analysis: fimfuels@intertek.com.

63.05 Fuel Sampling and Testing

- 1) The FIM-appointed Official has the sole responsibility for the management and supervision during the taking of fuel samples.
- 2) The preferred fuel test method in a first step is Gas chromatography or GC Fingerprint method.

Gas chromatography (GC) is an analytical technique for separating compounds based primarily on their volatility and polarity. Gas chromatography provides both qualitative and quantitative information for individual compounds present in a sample. Gas chromatography is widely used for the analysis of fuels.

The GC Fingerprint is a comparison between the given reference and the fuel drawn from the competitor's motorcycle. With the fingerprint method any changes in the composition and concentration of the fuel against the reference is detected. The separation is done with a non polar column suitable for fuel analysis. The detection of the components is done with a flame ionisation detector.

3) If other test methods are required, fuel samples are transported to the appointed laboratory by an official courier, using the appropriate containers.

- 4) Riders selected for fuel controls are directed with their motorcycles to the inspection area.
- 5) Only new sample bottles are used for the fuel samples.
- 6) The fuel to be tested is transferred directly from the selected fuel tank into three vials (3 small sample containers), marked A, B and C and identified by reference to the motorcycle from which the sample was taken. The bottles are closed, sealed and labelled by the FIM appointed Official.
- 7) The Fuel Sample Declaration form (see 14) is filled out immediately, containing all information as shown on the sample sheet, including the riders' name and race number, date and place of fuel sampling. A responsible team member signs this declaration, after verifying that all the information is correct.
- 8) Samples A and B are given to the appointed laboratory staff, present at the event for analysis or be sent to the respective laboratory by the organiser if no trackside laboratory is available. Sample B will be kept by the laboratory staff as a reserve sample, to be used for a second analysis if required. All samples are accompanied by a copy of the Fuel Sample Declaration form. Costs for the analyses of sample A and B are paid by FIM.
- 9) Sample C is handed over to the FIM, accompanied by a copy of the Fuel Sample Declaration form, for safeguarding in case of protests and/or a request for a counter-expertise by the FIM appointed laboratory. Costs for the analyses of sample C are paid by the team concerned.
- 10) As soon as possible after completing the testing, the Fuel Analyst/FIM appointed laboratory will report the results of the fuel sample analyses directly to the FIM appointed Official, with a copy to the rider, the relevant Commission Director and CTI Secretariat (via ccp@fim.ch and cti@fim.ch).
- 11) In the case of non-conformity of the fuel, the FIM appointed Official must notify the results to the FIM, the Race Direction (or the International Jury) and the rider/ team representative concerned. Failure of the sample to conform to the FIM fuel specifications results in the disqualification of the competitor from the entire meeting. The result of the competitor's fuel sample analysis ("A" or "B" sample) more favourable to the competitor is taken into account.

 Note: The non-conformity of one property (except the Appearance) is sufficient for declaring the non-conformity of the fuel or the mixture.
- 12) Within 48 hours of the receipt of the notification of the results from the analysis of sample A and/or B, the team must notify the FIM and the FIM-appointed Official if a counter-expertise of sample C is requested.

- 13) The Race Direction (or the International Jury) takes a decision, immediately following the notification of the results of the final expertise. Any appeal against the decision of the Race Direction (or the International Jury) is heard by the FIM. Stewards appointed for the event at which the decision is taken. This takes place after the C sample has been analysed. For events without a Panel of Stewards, the appeal is lodged before the CDI.
- 14) Fuel Sample Declaration Form

63.05 Sampling and Testing

The FIM may require gasoline controls, i.e. controls of the unleaded gasoline, mixture of unleaded gasolines or mixture of unleaded gasoline and lubricant, used by riders/teams at events. These controls involve an initial sampling at the event and further testing in the FIM appointed laboratory.

63.05.01 Sampling

- 15) The FIM Technical Director (or the FMNR Chief Technical Steward when there is no FIM Technical Director appointed) is the sole official responsible for the sampling management and supervision.
- 16) Riders/teams selected for gasoline controls are directed to proceed with their vehicles to the area that has been designated for this purpose.
- 17) The FIM Technical Director/FMNR Chief Technical Steward collects the gasoline from the motorcycle by using only new sample containers and pipettes/hand pumps.

 The gasoline is transferred through the use of the pipette/hand pump directly from the gasoline tank into three containers, denominated A, B and C. The containers are closed and sealed by the FIM Technical Director/FMNR Chief Technical Steward.
- 18) The FIM Technical Director/FMNR Chief Technical Steward fills in (in all its parts) and signs the Gasoline Sample Declaration Form (see 63.04.03). The rider or a team representative also signs this Form, after verifying that all the information is correct.
- 19) The FIM Technical Director/FMNR Chief Technical Steward prepares an appropriate shipping box containing the collected A, B and C samples and a copy of the respective, signed, Gasoline Sample Declaration Form. The box is then shipped to the FIM appointed laboratory by registered courier.

63.05.02 Testing

- 1) One or more properties to be checked (following the relevant testing method as per Art. 63.01 and 63.02) are set by the FIM for each selected rider/team.
- 2) Sample A is the first sample to be tested by the FIM appointed laboratory.
- 3) Sample B can be used for a second analysis if required by the FIM. The test result of the A or B sample more favourable to the rider/team is taken into account. Costs for the shipping and testing of sample A and B are paid by FIM.

- 4) As soon as possible after completing the testing, the FIM appointed laboratory reports the test results directly to the responsible CTI Coordinator.
- 5) For negative cases (i.e. conformity of the tested property(ies) with the specification), the riders/teams concerned will be individually informed by the FIM in due course, copying the rider/team's FMN, the FIM Technical Director/FMNR Chief Technical Steward, the competent authority (e.g. Race Direction, International Jury), the CTI Director, the Director and Coordinator(s) of the sporting Commission concerned.
- 6) Only for positive cases following testing of sample A or B or A and B (i.e. non-conformity of one or more properties*), the responsible CTI Coordinator notifies by electronic mail* the rider/team concerned (including the testing results) and, 24 hours after, forwards the relevant information to the rider/team's FMN, the FIM Technical Director/FMNR Chief Technical Steward, the competent authority (e.g. Race Direction, International Jury), the CTI Director, the Director and Coordinator(s) of the sporting Commission concerned.
 - *Note: The non-conformity of one property (except the Appearance) is sufficient for declaring non-conformity of the gasoline or the mixture.
- 7) If the rider/team wishes to request a counter-expertise, he must notify the responsible CTI Coordinator by electronic mail* accordingly, within 72 hours of receipt by the FIM of the delivery status notification pertaining to the notification of the test results to the rider/team.
 - If a counter-expertise is requested, the sample dedicated to the counter-expertise is sample C and the test shall aim at checking the same property(ies) previously checked on sample A/B. The rider/team can request that sample C be tested at one of the available FIM appointed laboratories. Costs for shipping and testing of sample C are paid by the rider/team concerned. Upon notification of the sample C results, the responsible CTI Coordinator notifies by electronic mail* the rider/team concerned (including the testing results) and forwards the relevant information to the rider/team's FMN, the FIM Technical Director/FMNR Chief Technical Steward, the competent authority (e.g. Race Direction, International Jury), the CTI Director, the Director and Coordinator(s) of the sporting Commission concerned.
 - If no counter-expertise is requested within the time limit, the responsible CTI Coordinator forwards the relevant information by electronic mail* the rider/team's FMN, the FIM Technical Director/FMNR Chief Technical Steward), the competent authority (e.g. Race Direction, International Jury), the CTI Director, Director and Coordinator(s) of the sporting Commission concerned.

8) The competent authority of the event concerned (e.g. Race Direction, International Jury) takes a decision based on the information received. The Coordinator of the sporting Commission concerned notifies the rider/team concerned regarding the decision by electronic mail*.

The non-conformity of

- A sample (in the cases B sample was not used) or
- B sample (in the cases A sample result was not conclusive) or
- A and B samples or
- A and B and C samples (in the cases B sample was used and a counter-expertise was requested) or
- A and C samples (in the cases B sample was not used and a counter-expertise was requested)

automatically results in the disqualification of the rider/team from the entire event.

No disqualification will be applied in case of conformity of sample C. Furthermore, in any case, other penalties may be applied.

9) The rider/team has the right to appeal against the decision of competent authority of the event concerned (e.g. Race Direction, International Jury) in accordance with FIM Disciplinary and Arbitration Code applicable to the relevant discipline.

*The receipt of a delivery status notification will be deemed as proof of delivery.

63.05.03 Gasoline Sample Declaration Form



		=				
FIM W	ORLD CHAN	//PIONSHIF	S, CUPS A	AND PRI	IZE EV	ENTS
	Gaso	ine Sample	Declaration	on Form		
Discipline						
IMN (xxx/xx)						
Rider/team's n	ame					
Rider /team 's n						
	mail or telephone	number				
Team						
Vehicle's make						
Gasoline's mal	<u>, , , , , , , , , , , , , , , , , , , </u>					
supplier)	n (public station o					
Gasoline samp (dd/mm/yy)	oles taken on date	e				
	oles taken at (righ	nt before or ri	ght after):			
MOTOCROSS	TRIAL	TRACK RAC		JRO/ISDE	RALLI	ES/BAJAS
Practice	□Day 1	Heat n°	□Day	<i>y</i> 1	□Day	1
Qualifying ra	ace Day 2		Day	/ 2	□Day	2
Race 1			Day	y n°	Day	n°
Race 2						
			0 1		•	
			Conta	ainer seal r	n°	
	Sample A					
	Sample B					
	Sample C					
motorcycle spe Sample A is the be used for a s required by the	e first testing san econd analysis if	nple to be used required by th	by the FIM a e FIM. Sample	ppointed la e C is used	boratory. if a coun	Sample B can ter-expertise is
Rider or team	responsible nam	е				
Rider or team	responsible sign					
	Director/FMNR			·		
	al Steward name					
	Director/FMNR					
Chief Technic	al Steward signa	ature				

01.65 EQUIPMENT AND PROTECTIVE CLOTHING DURING PRACTICE AND RACE

The FIM cannot be held liable for any injuries that a rider or passenger may sustain from the use of a specific item of equipment or protective clothing.

65.01 Clothing and protectors

As a minimum, it is compulsory that riders/passengers wear a <u>suit</u>. The suit:

- shall consist of a one-piece overall (as used in 'circuit racing'), or an upper and lower segment joined by a zip or similar (for Flat Track, trousers and long-sleeve shirt are also permitted);
- may have elastic-stretching material inserts under arms, behind the knees and in the groin to allow for freedom of movement when worn;
- shall have a thickness of 1 mm minimum (for Flat Track, it is not required);
- shall be non-toxic and non-allergenic;
- shall not be made of nylon or spandex (e.g. Lycra, Elastan) material (for Flat Track, it is only recommended not to use nylon or spandex);
- it is recommended that the suit comply with EN 13595-1,2,3,4; this means having significant impact abrasion resistance, seam burst strength, impact cut resistance, a high melting point and low heat conductivity.

Especially where the suit is not fully made of leather, it is highly recommended that riders/passengers also wear a <u>liner</u>.

The liner:

- shall comprise ribbed panels of moulded plastic, with a minimum thickness of 2 mm, covering shoulders, elbows, chest, back, hip joints and knees;
- it is recommended that the liner comply with EN 13595-1,2,3,4; this means having significant impact abrasion resistance, seam burst strength, impact cut resistance, a high melting point and low heat conductivity.

Moreover, it is compulsory that riders/passengers wear a <u>back protector</u>, incorporated within the suit or the liner or worn separately. The back protector shall comply with EN 1621-2.

It is recommended that, in addition, a <u>chest protector</u> and <u>other padding which protects shoulders, elbows, hip joints and knees</u> (all compulsory for Ice Speedway and for Flat Track in case the clothing is thinner than 1 mm), be worn. For chest and hip joints, the padding should comply with prEN 1621-3 (or EN 14021) and EN 1621-1, respectively.

Repaired overalls are acceptable provided that the repair guarantees protection to the same standard as the original garment. The Chief Technical Steward has to right to refuse any temporary repairs which are not deemed to provide the same protection as the original garment.

65.02 Footwear

Footwear, in a good condition, made of leather or other materials having equivalent properties, shall be worn and have a minimum height of 30 cm.

For Ice Speedway, at least 3 studs must be fitted to the sole of the rider's right boot.

65.03 Gloves

Riders/passengers shall wear gloves made of leather or other materials having equivalent properties.

65.04 Googles

Riders/passengers must wear face shield/goggles.

01.67 WEARING OF HELMETS

- It is compulsory for all participants taking part in practice and races to wear a
 protective helmet. The helmet must be properly fastened, be of a good fit, and
 be in good condition. The helmet must have a chin strap type 'retention
 system'.
- A protective lower face cover must be present and must be not detachable, not moveable and made of the same material of the shell.
- Helmets constructed with an outer shell made of more than one piece are not permitted (e.g. they must not contain any seam).
- A retention system with a strap and the double D ring closing system is recommended.
- All helmets must be marked with one of the official international standard marks mentioned in Art. 01.70. Any FMN approval marks do not substitute the official international standard marks.
- A helmet is made to provide protection. It is not a platform to attach foreign objects. Cameras and/or other accessories are NOT permitted nor shall be attached to the rider's helmet.

Failure to observe the above rules will entail exclusion.

01.69 HELMET OPERATIVE INSTRUCTIONS

69.01

Scrutineers, under the supervision of the Chief Technical Steward, may check prior to practice and the races that all helmets meet the technical requirements.

69.02

If a helmet does not meet the technical requirements or is found to be defective, the Technical Steward clearly mark in red (e.g. with a red dot) all international remove all approval marks without destroying them and retain the helmet until the end of the event. The rider must submit another helmet for approval by the Technical Steward. After an accident involving impact, the helmet must be presented to the Technical Steward for examination (see also Art. 77.02.14).

69.03

All helmets must be intact and no alteration must have been made to their construction. After an accident involving impact the helmet must be presented to the Technical Steward for examination.

69.04

The Chief Technical Steward and/or the Technical Steward may perform the following checks before the rider is permitted to take part in practice of the race:

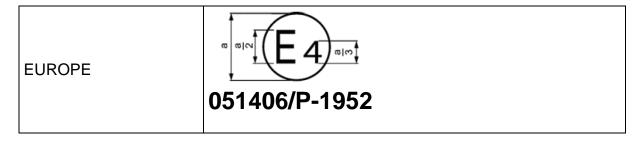
- **69.04.1** That the helmet fits well on the rider's head.
- **69.04.2** That it is not possible to slip the retention system over the chin, when fully fastened.
- **69.04.3** That it is not possible to pull the helmet over the rider's head by pulling it from the back of the helmet.

01.70 RECOGNISED INTERNATIONAL HELMET APPROVAL MARKS

Helmets must conform to one of the recognised international standards:

EUROPE	ECE 22-05 (only "P" type)
JAPAN	JIS T 8133:2007 (valid until 31.12.2019) JIS T 8133:2015 (only "Type 2 Full face")
USA	SNELL M 2010 (valid until 31.12.2019) SNELL M 2015

Examples of labels are reported below (for Europe, the country numbers which have granted the approval are also indicated):



	10 for Yugoslavia, 11 for the United Kingdom, 12 for Austria, 13 for Luxembourg, 14 for Switzerland, 15 (vacant), 16 for Norway, 17 for Finland, 18 for Denmark, 19 for Romania, 20 for Poland, 21 for Portugal, 22 for the Russian Federation, 23 for Greece, 24 for Ireland, 25 for Croatia, 26 for Slovenia, 27 for Slovakia, 28 for Belarus, 29 for Estonia, 30 (vacant), 31 for Bosnia and Herzegovina, 32 for Latvia, 33 (vacant), 34 for Bulgaria, 35 (vacant), 36 for Lithuania, 37 for Turkey, 38 (vacant), 39 for Azerbaijan, 40 for The former Yugoslav Republic of Macedonia, 41 (vacant), 42 for the European Community (Approvals are granted by its Member States using their respective ECE symbol), 43 for Japan, 44 (vacant), 45 for Australia, 46 for Ukraine, 47 for South Africa and 48 for New Zealand. Subsequent numbers shall be assigned to other countries in the chronological order in which they ratify or accede to the Agreement Concerning the Adoption of Uniform Technical Prescriptions for Wheeled Vehicles, Equipment and Parts which can be Fitted and/or be Used on Wheeled Vehicles and the Conditions for Reciprocal Recognition of Approvals Granted on the Basis of these Prescriptions, and the numbers thus assigned shall be communicated by the Secretary-General of the United Nations to the Contracting Parties to the Agreement.
JAPAN	T8133:2015 Class 2 Certification No. XX0000000 Label serial No. 0000000000 XXX Manufacturer's name (Irade mark of certification body)
USA	SOME REASONARLY ORESEEABLE WARDES SAMPLE PRITTHED BY MET BY ASSED THE SALE STANDARD AND IS SO CENTRED. SAMPLE PRITTHED BY MET BY ASSED THE SALE STANDARD AND IS SO CENTRED. MEMORIAL FOUNDATION

01.75 BADGE OF THE FIM

Under certain circumstances the FIM may permit the use of the FIM badge on certain equipment in order to show that the latter conforms to the standards laid down by the FIM. When this authorisation is granted and provided the equipment on which it appears is in good condition, the badge is then the guarantee of the conformity with the standard set by the FIM.

01.77 TECHNICAL VERIFICATIONS

77.01 Preparation

- Prior to the Technical Verifications, it should be decided who is doing what and note decisions. "Efficiency" must be the watchword. Always keep cheerful and remember the reasons for scrutineering: SAFETY AND FAIRNESS.
- Before the START of the competition, a closed and guarded area (closed parc/parc-fermé) shall be prepared.
- Inspection must take place under cover with a large enough area (min. surface 50 sq. metres).
- Inspection area must be supplied with the necessary equipment, including tables, chairs, electric light and power outlet.

- Weighing apparatus must be accurate, practical and have a minimum resolution of 500g (although 100g is recommended). . Weighing scales must have been certified by a National Institute within the period of 24 months before the event. Certified master weights and their certificate must be available for verifying.
- The necessary tools are listed below:
 - ✓ Revolution meter
 - ✓ Sound meter, calibrator and spare batteries
 - ✓ Durometer for tyre control ('Shore' hardness gauge)
 - ✓ Slide calliper (for verifying engine capacity, carburettor diameter, etc.)
 - ✓ Depth gauge
 - ✓ Steel measuring tape
 - ✓ Arrangement for measuring ground clearance (for Sidecars)
 - ✓ Seals
 - ✓ Weighing apparatus (to be furnished by the Organiser) (and set of reference weights)
 - ✓ Tools for measuring the engine capacity
 - ✓ Lampoil tester is recommended and when used, it indicates the cylinder capacity. When a more precise measurement is required, the Chief Technical Steward may ask to take the cylinder head off the cylinder.
 - ✓ Colour for marking parts
 - ✓ Heat resistant stickers or paint for marking the silencer (and solvent)
 - ✓ Magnet
 - √ Adequate fuel sample bottles
 - ✓ PC with CD Drive + updated operating system
 - ✓ Printer, etc. are recommended
 - ✓ Calculator
- The necessary documents are listed below:
 - ✓ Supplementary Regulations
 - ✓ FIM Technical Rules current year
 - ✓ FIM Rules of the discipline concerned
 - ✓ FIM Sporting Code
 - √ Homologation papers (if applicable)
 - ✓ Writing material
 - ✓ Technical Verifications forms
- All necessary measures and administrative equipment should be in place at least 1/2 hour before the start of the Technical Verifications is due to open (time in Supplementary Regulations).

77.02 Verifications

• The Technical Verifications before the official practice should last at least 30 min, before the race at least one hour, after the race last at least 30 min.

- The technical control must be carried out in conformity with the procedure and times fixed in the CCP Rules and the Supplementary Regulations of the event.
- The Sound control must be carried out first. The Sound level will be recorded in the technical card. The exhaust silencer will be marked with paint or sticker.
- An example of minimum verifications that shall be performed is given below:

INITIAL TECHNICAL VERIFICATIONS	TRIAL	MOTOCROSS	TRACK RACING	ENDURO	CROSS- COUNTRY RALLIES and BAJAS
Sound	✓	✓	✓	✓	✓
Cut-off switch	✓	✓	✓	✓	✓
Self-closing throttle	✓	√	✓	✓	✓
Lights (front, rear, brake)	✓			√ *	✓
Make + model	✓	✓	✓	✓	✓
Race fuel certificate	✓	✓	✓	✓	✓
Vehicle identification plate/chassis number				√	✓
Crankcase	✓			✓	✓
Wheels (hubs)				✓	✓
Registration plate + insurance (green card)				✓	✓
Weight + ballast	✓	✓	✓		
Fuel tank	✓				✓
Silencer	✓	✓	✓	✓	✓
Carburettor			✓		
Guard for the countershaft sprocket and rear sprocket	√	√	~	√	✓
Handlebar ends + protection + levers	✓	✓	√	✓	✓
Front/rear brake disc protection	✓				
Side stand				✓	√ **
Tyres	✓	✓	✓	✓	✓
Helmet(s) + national colors	✓	✓	✓	✓	✓

Protective	./	./	./	./	✓
clothing	Y	_	•	•	

^{*} not applicable for closed circuits when specified in the Supplementary Regulations

- An overall inspection of the motorcycle must be carried out in conformity with the FIM rules. Accepted motorcycles will be marked with paint or a sticker.
- The Technical Verifications will be recorded on the Technical Verification form (see enclosed).
- The motorcycle must be weighed and the weight recorded in the technical card.
- During the event, the technical steward must control all machines and equipment. This control must be made before the machines enter onto the track.
- As soon as a rider has finished all his heats, all machines must be immediately placed in a closed park where they must remain for 30 minutes, in case of a protest or should further examination be required.
- Competitors must retrieve their machines within 30 minutes after the opening
 of the closed park area, except for the machines which are chosen for
 disassembly. After this time limit, the closed park officials will no longer be
 responsible for the machines left behind.
- If required, a sound level control may be carried out before the machines are placed in the closed park.
- For the Technical Verifications taking place after the race, it shall be ensured that the selected machines used during the race go directly to the Closed Parc (Parc Fermé).

77.03 FMNR Chief Technical Steward and technical stewards

- The Chief Technical Steward must be in attendance at an event one hour before the Technical Verifications are due to begin. He must inform the Clerk of the Course/FIM Race Director and FIM Technical Director, if present, of his arrival.
- The Chief Technical Steward must ensure that all technical stewards appointed for the event carry out their duties in a proper manner. The Chief Technical Steward shall appoint the technical stewards to individual posts for the race, practices and final control.
- Scrutineers can have different tasks, but the team of scrutineers must have a minimum of three persons. The FMNR Chief Technical Steward must be a

^{**} not applicable in SuperEnduro

holder of an FIM SENIOR Technical Stewards Licence and it is recommended that at least one Technical Steward hold a FIM Technical Stewards Licence. A minimum number of scrutineers is required according to the following:

- Checking of documentation: one
- Sound test, silencer marking: two
- Machine weight: one
- Machine inspection, helmet and clothing: two
- The Sound Control Officer (SCO) must be holder of a valid FIM Technical Steward's license, come with good knowledge and experience of the sound control and application of the test method. The FMNR may propose the services from a special technician (acoustic engineer) if there is no FIM licenced Technical Steward available to act as SCO.
- The Technical Steward must fill in the technical card which must be signed by the rider.
- After the technical control has been completed the Chief Technical Steward will submit to the Clerk of the Course/FIM Race Director a list stating the names of the accepted riders and machines, the sound levels and weights of machines.
- If a motorcycle is involved in an accident, the Technical Steward must check the machine to ensure that no defect of a serious nature has occurred.
- If the helmet is clearly defective, the Technical Steward must retain it. The
 organiser must send this helmet, together with the accident and medical report
 (and pictures and video, if available) to the Federation of the rider. If there are
 head injuries stated in the medical report, the helmet then must be sent to a
 neutral institute for examination.
- The Chief Technical Steward has the right to look/ inspect any part of the motorcycle at any time of the event.
- All technical stewards shall be well informed and shall make sure their FMN
 has supplied them with all technical "updates" that may have been issued
 subsequent to the printing of the Technical Rules books.

77.04 FIM Technical Director

- The FIM Technical Director is appointed by the Director of the FIM International Technical Commission in consultation with the Director of the FIM Track Racing Commission.
- The FIM Technical Director is not responsible for the technical verifications but will ensure that they are carried out in accordance with the FIM Technical Code.

- The FIM Technical Director works in cooperation with the FIM Race Director/Jury President and the FIM Delegate/Clerk of the Course.
- The authority and duties of the FIM Technical Director include but are not limited to (Please, also refer to the FIM Technical Code):
 - a) The FIM Technical Director will report any concerns or deficiencies relating to the technical verifications to the FIM Race Director/Jury President and FIM Delegate and present proposals to resolve such concerns.
 - b) The FIM Technical Director is the final arbiter in relation to technical issues at the event.
 - c) The FIM Technical Director will examine with the Chief Technical Steward the motorcycle(s) and the protective equipment of any rider(s) involved in serious or fatal accidents and present a written report to the FIM Delegate/Jury President.
 - d) The FIM Technical Director will attend all meetings of the Race Direction/Jury meetings, but without voting rights.

77.05 Rider and/or mechanic

- The rider and/or the mechanic and/or Team Manager must attend at least once the Technical Verifications with the (rider's) machine within the time limits stated in the Supplementary Regulations.
- On request of the technical steward, the rider must present themselves to the Technical Verifications.
 - The maximum number of persons present at the technical verification will be the rider and/or the mechanic and/or Team Manager.
- A rider remains at all times responsible that his machine and his personal protective gear are in conformity with the FIM Technical Rules for Track Racing motorcycles.
- The rider and/or the mechanic and/or the Team Manager must present a clean motorcycle in conformity to the FIM rules.
- The rider is permitted to use whichever motorcycle he chooses from the accepted motorcycles. He may also use the motorcycle of another rider.
- The rider and/or the mechanic and/or the Team Manager must present the rider's protective wear (equipment), e.g. helmet and bib with prescribed starting number.
- Any rider failing to report as required by the provisions below may be excluded from the meeting.

 The Clerk of the Course/FIM Race Director may prohibit any person who does not comply with the rules, or any rider who could be a danger to other participants or to spectators, from taking part in the competitions.

01.78 DANGEROUS MACHINES

If, during practice or the race, a Technical Steward finds that a machine is defective and might constitute a danger to other riders, he must immediately notify the Clerk of the Course/FIM Race Director or his deputy. It is their duty to exclude such a machine either from the practice or from the race itself.

01.79 SOUND LEVEL CONTROL

NOTES:

- Sound test on homologated silencers (see Art. 01.31) is not applicable at the initial technical verifications.
- Sound test on non-homologated silencers is applicable at the initial technical verifications.
- Homologated silencers (as non-homologated silencers) can be subject to be tested at random during or at the end of an event.

In order to pursue the measures taken to reduce the sound level in favour of environment and in the framework of the 'RIDE QUIET' campaign, a new method for measuring the sound level called "2 metre max" is applied as from 2013 in all 'all-terrain' disciplines.

The technical specifications and the resources to apply such a method, for the use of the technical stewards and officials, are outlined in the present Article.

The "2 metre max" method shows a very good correlation between the sound power level (LwA) issued by motorcycles in full acceleration, and the maximum sound pressure levels measured at proximity of the same motorcycles, with engines at idle and quickly taken to their maximum rotational speeds.

The "2 metre max" method will consist in quantifying not only the sound level produced by the silencer of the exhaust, but the maximum global sound level achieved by the motorcycle when the engine rpm's are raised to the maximum engine speed, limited by a natural regulation (for 2 strokes) or rev limiters (for 4 strokes).

Only the sound levels measured with the "2 meter max" method will be considered by the technical stewards and by the Race Direction/Jury of the event to decide whether the motorcycle is in conformity with the maximum sound levels authorised.

79.01 Preparation of the sound meter

For all FIM Championship and Prize events, a sound meter Class 1 (type 1) is required to measure the sound levels. For all other Championships, a sound meter of Class 1 or 2 (type 1 or 2) is required.

For all FIM Championships and Prices, all sound meters must have a frequency response According to IEC61672 Section 11 within a limit of plus or minus 2 dBA from 125 to 8000 Hz at 94, 104 and 114 dBA.

Sound level measuring equipment must also include:

- a compatible calibrator, which must be used immediately before testing begins and always just prior to a re-test if a disciplinary sanction may be imposed;
- a tachometer.

Two sets of equipment must be available in case of failure of tachometer, sound level meter or calibrator during technical control.

The sound meter shall be prepared by applying the following procedure:

- Activate the 'A' weighing
- FAST time weighting must be activated
- Select the highest range available (ex. 80~130 dB)
- Calibrate the sound meter according to the instructions, taking into account the incidence of the wind foam ball
- Position the wind foam ball on the microphone
- Activate the function MAX MIN set on MAX

79.02 Set up of the sound meter and the motorcycle

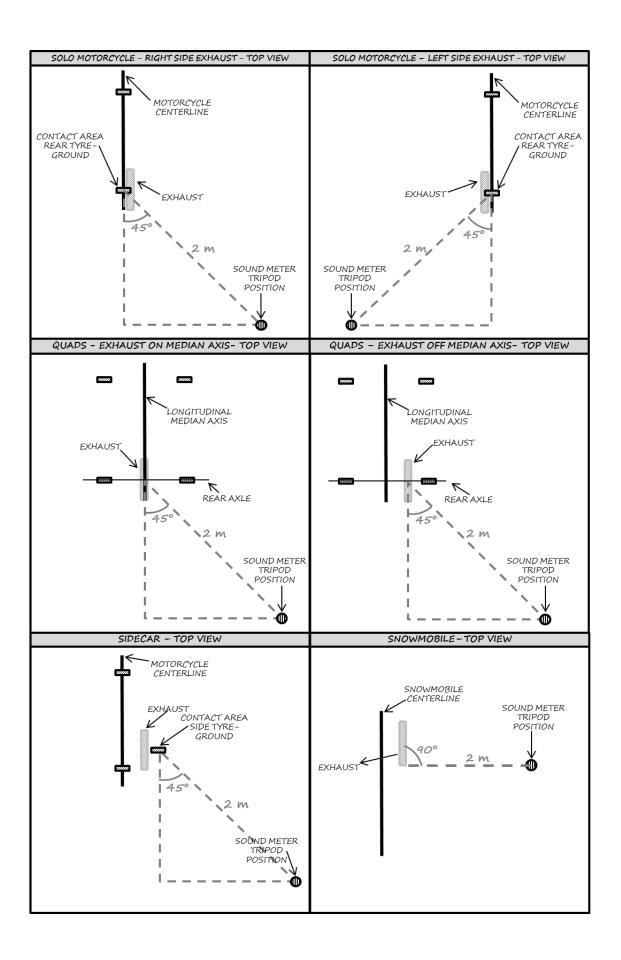
The sound levels will be measured with the microphone fixed on a tripod at a height of 1.35 m above the ground, in horizontal (levelled) position. It is helpful to have the microphone equipped with an extension cable to the sound meter.

For the place and position of the motorcycle, ensure that there are no solid obstacles within 10 m around the microphone.

Depending on the vehicle, the sound meter will be positioned

- for Solo motorcycles (except for Snowmobiles): at an angle of 45° from the longitudinal axis of the vehicle, on the exhaust side, at a distance of 2 m behind the vehicle (measured from the point where the centre of rear tyre touches the ground).
- for Solo motorcycles with 2 exhaust outputs: at an angle of 45° from the longitudinal axis of the vehicle, on the side of the air intake, at a distance of 2 m behind the vehicle (measured from the point where the centre of rear tyre touches the ground). Note: if a central positioned air intake is used, both sides will be tested.

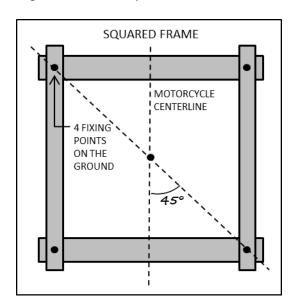
- for Snowmobiles: at an angle of 90° from the longitudinal axis of the vehicle, on the side of the silencer, at a distance of 2 m next to the vehicle (measured from the silencer exit). For continuity of the measurement, use the handlebar as a reference to line up the machine with the microphone the exhaust pipe is usually located on the right hand side of the machine and directly under the handlebar position. Note: the use of only one silencer is allowed for Snowmobiles.
- for Sidecars: at an angle of 45° from the longitudinal axis of the vehicle, on the sidecar side, at a distance of 2 m behind the vehicle (measured from the point where the sidecar tyre touches the ground). If the exit of the silencer is closer to the motorcycle rear wheel, the reference point will be the contact point of the motorcycle rear wheel on the ground (as for Solo motorcycles).
- for Quads: at an angle of 45° from the median longitudinal axis of the vehicle, at a distance of 2 m behind the vehicle (measured from the point where the line drawn perpendicular to the rear axle touches the ground).
- for Quads with the exhaust moved out of the median axis: at an angle of 45° from the exhaust axis, on the offset side, at a distance of 2 m behind the vehicle (measured from the point where the line drawn perpendicular to the rear axle touches the ground).



The sound level for engines with more than one silencer will be measured on each exhaust end.

Silencers fitted with adapters aiming to reduce the sound level shall be permanently fitted.

To make repetitive measurements, all motorcycles can be positioned into a small frame fixed on the ground, making sure to respect the 45° requirements. A squared frame helps the positioning of the motorcycle.



Vehicles which are not equipped with a gear box neutral must be placed on a stand.

It is preferred to make the tests on soft ground, not reverberating, i.e. grass or fine gravel.

In other than moderate wind, machines should face forward against the wind direction.

The ambient sound at the point of measurement should not exceed 90 dB/A within a 5 m radius from the power source during tests must be minimum 15 dBA less than the lowest FIM sound limit applied in each discipline.

It is recommended to regularly re-calibrate the sound meter during the test day.

79.03 The test procedure

A technical steward (nominated as Sound Control Officer, "SCO", see 77.03) takes place next to the vehicle, opposite to the sound meter/microphone, in order not to screen or stand between the bike and the microphone.

The Sound Control Officer (SCO) must have arrived in sufficient time for discussions with the Clerk of the Course/FIM Race Director and other Technical Officials in order that a suitable test site and testing procedure can be agreed.

A second technical steward can be present to help. The rider can also be present.

It is strongly advised that the technical steward(s) use earplugs, a headset or ear protectors.

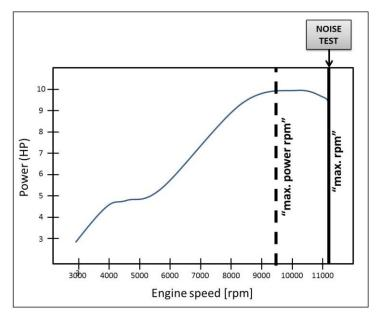
The measurement is made with motorcycle on its wheels, with a hot engine. During the sound test, only the rider may sit on the vehicle in the normal riding position.

A rider or a mechanic, placed on the left side of the motorcycle, shall disengage the clutch.

The SCO (and not others) shall open the throttle as fast as possible (instantly, within 0.3 s) until "full open throttle", in order to reach the maximum rpm value ("max. rpm").

 For Motocross, Enduro/SuperEnduro, Cross-country rallies/Bajas and Track Racing motorcycles with no FIM homologated silencers, the "max rpm" is the one defined by the ECU (for 4-stroke engines), or by a natural regulation (for 2-stroke engines).

When in doubt, it can be verified that such "max. rpm" value is higher than the rpm value at which the vehicle supplies its maximum power (kW) ("max. power rpm").



- For Trial, the "max rpm" is established at 10000 (±200) rpm and obtained thanks to a dedicated "sound test" mapping of the internal ECU or an external one, purpose-made and connected in occasion of the test.
- For Track-Racing with FIM homologated silencers, when sound tests are needed, the "max rpm" is established at 11000 (±500) rpm.

The SCO then keeps the engine at the "max. rpm" value for at least 1 s (or until there is an audible sign of over-revving the engine), during which the measurement is taken.

To conclude the test, the SCO releases the throttle quickly.

The maximum noise value (dB/A) registered during the measurement interval is then read on the sound meter and recorded. This noise value shall not be rounded down to the nearest whole number.

The noise value is then compared with the sound limits (see Art. 79.04).

The noise test can be "PASSED" or "NOT PASSED":

 "PASSED": The sound test is considered "passed" if the recorded noise value is below or equal to the sound limits of Art. 79.04. The silencer can then be marked by the SCO at the end of the test.

The silencer shall not be changed after verification, except for the spare silencer (see Art. 79.05) that has also been checked and marked.

The end opening of the silencer shall remain unmodified once it has been checked and marked.

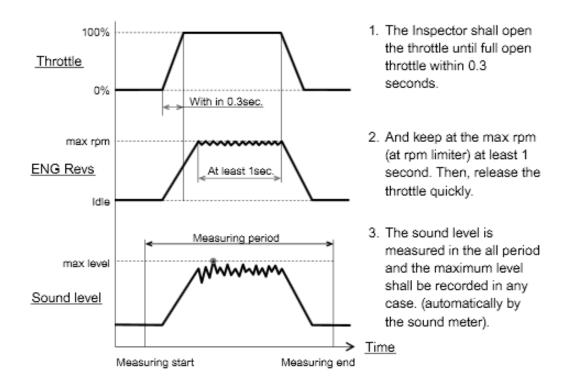
- "NOT PASSED": The sound test is considered "not passed" if the recorded noise value is above the sound limits of Art. 79.04.
 In this case, the vehicle (with the same silencer) can be presented again, but for two more tests maximum.
 - If the third test result is negative, the rider
- can present a different or repaired silencer (in case the sound test was done before the race)
- will receive a penalty (in case the sound test was done during or after the race).

The sound meter is then reset by pushing on the side-line and armed by pushing on the side-line again.

Notes:

- If the engine starts to misfire, close the throttle slightly and re-open the throttle.
- If detonations appear, the measurement must be started again.
- For vehicles without an engine rev. limiter, the throttle will have to be opened not more than 2 s or until there is an audible sign of over-revving the engine.
- Even in case a vehicle has not exceeded the respective sound limit, if there is any doubt, the vehicle may be checked again.
- If the vehicle is unable to reach the "max. power rpm" value, the vehicle shall be refused. Any attempt by a participant to prevent his engine from reaching the "max. power rpm" will be considered a breach of the rules.

 In case the SCO doubts that the "max. power rpm" value (as declared by the manufacturers or previously obtained with the dyno test), he/she shall measure the engine speed with a tachometer connected to the spark.



79.04 Sound limits

TRACK RACING World Championships, Cups and Prizes
Maximum Sound limit
Before or during race
115 .0 dB/A

NOTES:

- The values already take into account the accuracy of the method, which is estimated to be of 2 dB/A by using the current sound test equipment.
- No deductions for ambient temperature, pressure or altitude are allowed.
- The measured noise value shall not be rounded down to the nearest whole number.

79.05 Spare silencers

The rider or the mechanic can present at the sound control, together with the vehicle, one (1) spare silencer to be checked.

Other spare silencers may be presented after all participants have presented their vehicles, or on the following days of the event.

79.06

Action and decisions will depend on the Sporting Discipline concerned, and decisions taken during prior discussions with the FIM Technical Director and/or the Chief Technical Steward.

79.07

In a competition which requires a final examination of machines before the results are announced, this examination must include a sound control measurement of at least three machines chosen at the discretion of the Clerk of the Course/FIM Race Director in co-operation with the Chief Technical Steward. Refer to each discipline for more info.

01.82 TECHNICAL SPECIFICATIONS FOR MOTOBALL MOTORCYCLES (Diagram I)

82.01 Weight

70 kg min. and 120 kg max.

82.02 Length

Maximum: 2200 mm.

82.03 Handlebars

The length of the handlebars is 700 mm maximum. Clip-on handlebars are forbidden. They must not be fitted with the extremities facing forward.

Handlebar ends must be rubber plugged.

Brake and clutch levers must be recessed 20 mm from the handlebar extremity and must be fitted with 20 mm rubber spheres at their extremities.

82.04 Seat

Seat Height is 750 mm minimum and 900 mm maximum.

82.05 Suspension

Front forks: The travel is 80 mm minimum and 100 mm maximum.

Rear suspension: 30 mm minimum and 50 mm maximum.

82.06 Chain guards

A chain guard must be installed to protect the drive chain at the countershaft sprocket and at the rear sprocket.

82.07 Mudguard

If the front wheel is protected by a mudguard, it must not be more than 100 mm between the wheel and the mudguard.

The rear mudguard must not extend beyond the vertical line drawn at a tangent to the rear edge of the rear tyre.

82.08 Wheels

The front and rear wheels must be between 16" and 19" rim diameter. Front tyres are optional. Trial or Speedway tyres must be used for the rear wheel.

82.09 Engine

Motoball motorcycle engines must not exceed 250 cc 2- or 4-stroke.

The engine must be equipped with a silencer. The number of decibels must not exceed the limit specified in Art. 01.79.

When losing a silencer the motorcycle must immediately leave the field.

82.10 Brakes

The motorcycles must be equipped with front brake operated by cable and handlebar lever. The rear brake must be operated by 2 pedals (1 right pedal and 1 left pedal).

82.11 Ball drive (see Diagram la - lb)

Motorcycles must be equipped with a ball drive to avoid the ball being embedded between the front wheel and the engine. The ball drive, fitted to the frame, must be roughly 100 mm away from the mudguard, or the front wheel.

The ball drive also serves as an engine protection in order that no parts (footrests, brake pedals, start lever etc.) go beyond it. A second system of ball drive is allowed, called mechanical system for arcs.

Front extremity ball drive ground clearance must be 140 to 150 mm and side ground clearance must be 170 to 180 mm.

82.12 Throttle controls

Throttle controls must be self closing in order that the machine slows down or stops in case of a fall.

82.13 Stands

The rear stand or side stand or any mechanical addition which could drive the ball without using the foot is forbidden.

01.83 ADDITIONAL RULES FOR 85 CC SPEEDWAY MOTORCYCLES

In general, machines must comply with the technical requirements for Track Racing. In case of conflict, the present 'ADDITIONAL RULES FOR 85 CC SPEEDWAY MACHINES' have priority.

Providing a motorcycle confirms to the requirements of the FIM Track Racing regulations, as well as to a number of specific conditions that the FIM may require, no restriction is placed on the make, construction or type of motorcycle used.

83.01 Classes

Motorcycles may be equipped only with a standard, mass produced, 2-stroke, single cylinder engine, available to the public through the normal commercial sales channels of the original engine manufacturer.

The cylinder capacity may be over 50 cc and up to 85 cc, as originally produced by the manufacturer.

83.01.1 Minimum weights: 55 kg

83.01 Fuel, Oils and Coolants

All motorcycles for 85 cc Speedway must function on unleaded petrol with a maximum lead content of 0.005 g/l and a maximum MON of 90 (see also Art. 01.63 for full specifications).

Water-cooled engines must use a closed circuit cooling system. Coolant may be carried in the frame.

The use of octane boosters is forbidden.

For environmental reasons, the rider/team/mechanic must at all times place a receptive container under the motorcycle to catch waste oil and coolants, etc., when working in the pit-area during an event.

83.03 Machine specifications

83.03.1 Engine

Any 'defect' or 'broken' parts may only be replaced by an 'original spare part', available and sold through the network of dealerships of the manufacturer in question.

83.03.2 Carburation Instruments

The originally fitted carburettor must be used. The only modifications permitted are jetting changes.

83.03.3 Exhaust pipe, silencer

The exhaust pipe and silencer must be fixed in a proper way and fastened on the motorcycle in a minimum of 3 different places.

Max. sound level: 115 dB/A (measured with the 2 metre max system).

83.04 Frame

83.04.1 Specifications

The maximum wheelbase is 1325 mm.

The use of titanium and composite materials is completely forbidden in the construction of the frame and swing-arm.

83.04.2 Brakes

Brakes are not permitted.

83.04.3 Wheel, Rim & Tyre Sizes

Front wheel rim size: max. 3.00 (the diameter is free)

Front wheel tyre, max. width: no restriction

Front tyre tread: free

Rear wheel rim size: max. 1.85" x 17" Rear wheel tyre size: max. 3.00" x 17"

Rear tyre tread: must be of the type with 'trial' or 'track' tread.

83.04.4 Handlebars

Handlebars width: minimum 650 mm, maximum 850 mm.

83.04.5 Footrests

Refer to Art. 01.39.

01.84 TECHNICAL SPECIFICATIONS FOR 125 CC TRACK RACING MOTORCYCLES

In general, machines must comply with the technical requirements for Track Racing. In case of conflict, the present 'ADDITIONAL RULES FOR 125CC GRASS TRACK MACHINES' have priority.

Providing a motorcycle confirms to the requirements of the FIM Track Racing regulations, as well as to a number of specific conditions that the FIM may require, no restriction is placed on the make, construction or type of motorcycle used.

84.01 Classes

Motorcycles must be equipped with a single cylinder, 4-stroke engine, with a capacity between 100cc and 125cc (with the maximum limit of 129cc, to allow repairs)

84.01.1 Minimum weights: 60 kg

84.02 Fuel, Oil and Coolants

All engines must function on pure methanol or unleaded petrol with a maximum lead content of 5.0 mg/l and a maximum MON of 90 (see also Art. 01.63 for full specifications).

The use of octane boosters is forbidden.

Water-cooled engines must use a closed circuit cooling system. Coolant may be carried in the frame.

For environmental reasons, the rider/team/mechanic must at all times place a receptive container under the motorcycle to catch waste oil and coolants, etc. when working in the pit- area during an event.

84.03 Machine specifications

84.03.1 Engine

Any 'defect' or 'broken' parts may only be replaced by an 'original spare part', available and sold through the manufacturers' dealership network.

84.03.2 Carburation Instruments

Maximum diameter: 29 mm. This measurement must be taken on the engine side from the slide/throttle valve edge.

Fuel injection systems are forbidden.

84.03.3 Exhaust pipe, silencer

The exhaust pipe and silencer must be fixed in a proper way and fastened on the motorcycle in a minimum of 3 different places.

Max. sound level: 115 dB/A (measured with the 2 metre max system).

84.04 Frame

84.04.1 Specifications

The use of titanium and composite materials is completely forbidden in the construction of a frame.

The frame must be equipped with front and rear suspension.

Purpose built speedway and long track frames may be used (long track frames must have a working rear suspension).

84.04.02 Brakes

Brakes are not permitted.

84.05 Wheels, Rims, Tyres

Front min 1" more than the size of the rear mounted wheel.

Rear min 17" – max 22"

Maximum tyre width of the rear wheel: 100 mm

Only tyres which conform to the Track Racing profile (trials universal type pattern/track tread) can be used.

84.06 Handlebars

Handlebars width: minimum 650 mm, maximum 850 mm.

84.07 Footrest

Refer to Art. 01.39.

01.85 TECHNICAL SPECIFICATIONS FOR FLAT TRACK MOTORCYCLES

85.01 General

The concept for the Technical rules for Flat Track motorcycles is taken from the technical specifications for Motocross/Enduro/Supermoto motorcycles.

Titanium can be used, except for the frame, the swing-arm and wheel spindles.

For all these classes the Technical Regulations for Track Racing shall apply with the addition of the following rules:

85.02 Capacity

The following engine capacities are allowed on the FIM Flat Track Rounds:

- Two Strokes: over 250cc up to 500cc, single cylinder engines
- Four Strokes: over 250cc up to 450cc, single cylinder engines

85.03 Specifications

Subject to implementation of the compulsory requirements of these regulations, adjustments, modifications/changes may be made to the frame and the appearance of the machine.

85.04 Suspension fork

The front fork stanchion tubes must not protrude more than 5 cm above the upper triple clamps.

85.05 Brakes

Front wheel brakes are only permitted for TT Meetings.

In all other Flat Track Classes of competition front brakes are prohibited an all components relating to the front brake must be removed.

The rear wheel must have an efficient brake system.

85.06 Wheels and tyres

The front and rear wheel diameters are: rim size is: minimum 16 inches, maximum 19 inches. As of 2020, the front and rear rim size shall be 19 inches.

The original (moulded) tyre tread pattern cannot be cut or modified. Handcut tyres are not permitted. The depth of tread: minimum of 2 mm, maximum 8 mm.

MX, Trial, Enduro and Track Racing type tyres are not permitted.

85.07 Number plates and riders' bibs

Number plates are required as follows:

- One (1) front number plate, mounted on the top section of the front forks and a bib on the back of the rider
- Two (2) number plates, one (1) mounted on each side of the motorcycle behind the rider
- Number plate dimensions are : 25 cm x 30 cm (height x length)
- Colours: black numbers on a yellow background
- The minimum dimensions of the figures are: 20 cm x 12 cm, and a minimum of 30 mm stroke.

85.08 Fuel

All motorcycles must be fuelled with unleaded petrol (see Art. 01.63, 63.01); the use of methanol or any other additive is strictly forbidden.

85.09 Oils and coolants

- Oil: see Art. 63.02
- Coolants: The only liquid engine coolants permitted other than lubricating oil shall be water or water mixed with ethyl alcohol.

85.10 Carburation systems

Any fuel injection system or carburetion is permitted.

The ECU may be modified or replaced with an aftermarket model only with the purpose of changing fuel mapping and ignition settings.

Wiring harness, spark plugs, plug wires and spark plug caps may be replaced.

85.11 Footrests

Footrests must comply with all of the following:

- fixed to the original mounting position on the frame provided by the manufacturer
- not lower than the frame or the lowest part of the engine
- no 'Speedway' or 'Long Track' type footrest is allowed

85.12 Engine and throttle Controls

Only the engine stop (cut-out switch) may be fitted on the handlebar.

The engine stop switch (connected through a lanyard to the riders' wrist) must be fitted to the ignition system of the machine. See. Art. 01.37.

All other engine management switches and electrical connectors must remain covered or closed during the competition.

85.13 Noise level and exhaust pipe(s)

The noise level of any machine must meet the current FIM requirements for Track Racing motorcycles: maximum 115 dB/A (measured by the 2 metre max method).

85.14 Minimum height

In a complete upright position without a rider, the distance from the lowest part of the frame or the engine (excluding the exhaust pipe and silencer) to the ground shall not be lower than:

- 20 cm for the **Flat Track**, 'TT', 'Short Track' and the 'Half Mile' races;
- 18 cm for the 'Mile' races.

85.15 Gear Box

The gear box itself must be fully integrated with the engine.

A separate gear box (similar to that used in Long Track or Ice Racing disciplines) is not permitted. Only foot operated gearbox changes are permitted. Electric or electronically assisted gearbox or gearbox lever changing mechanisms are not permitted.

85.16 Helmets

The helmets must comply with the FIM General Technical Rules – see Art. 01.67.

85.17 Technical Verifications

Prior to any practice or racing all motorcycles will be checked to ensure the compliance with the technical rules.

All motorcycles entered in the event must comply with these regulations and the Supplementary Regulations, whether the intention is to use the motorcycle or not.

Any rider not complying with the regulations will be disqualified from the race and his motorcycles removed from the pits.

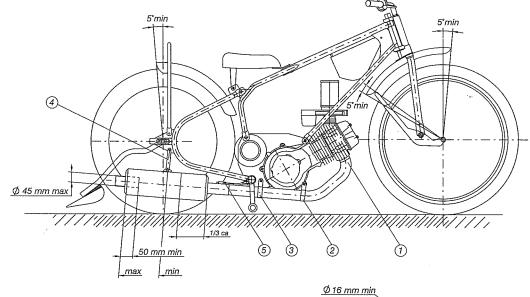
85.18 FIM Logo

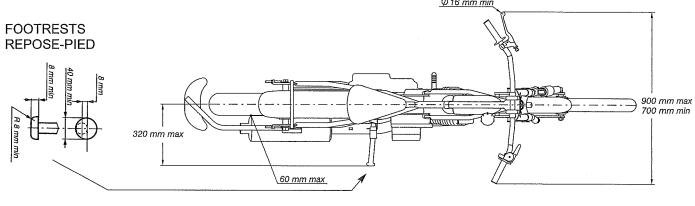
The FIM stickers/logos must be fitted on the top of the 3 number plates (see Diagram O). The stickers/logos will be provided by FIM and/or the Organiser.

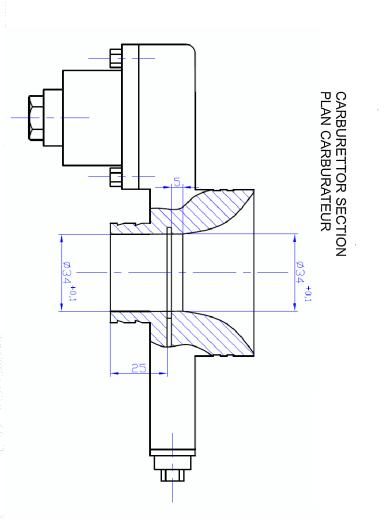
Diagrams

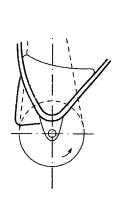
G Speedway

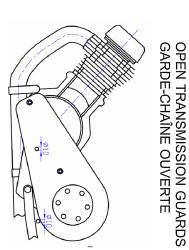
CHAIN GUARD GARDE-CHAÎNE



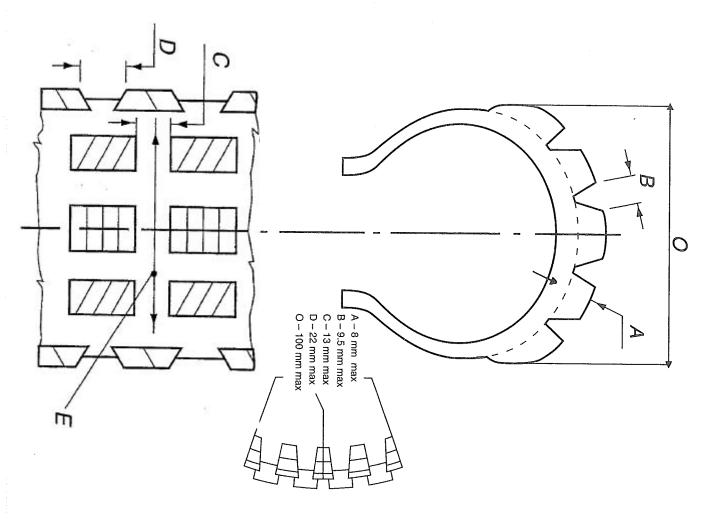


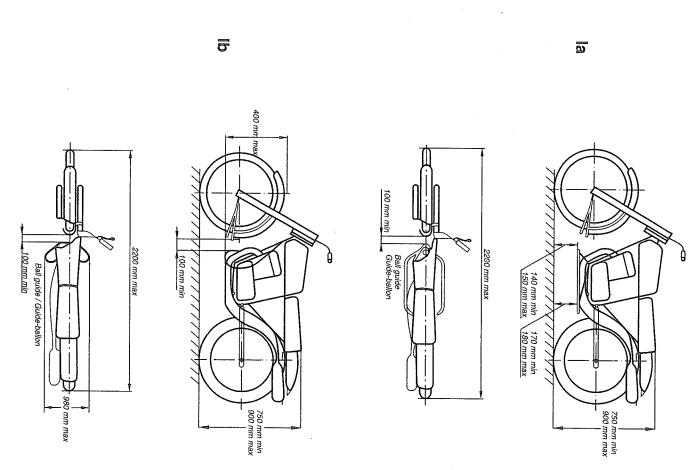






MOTOBALL



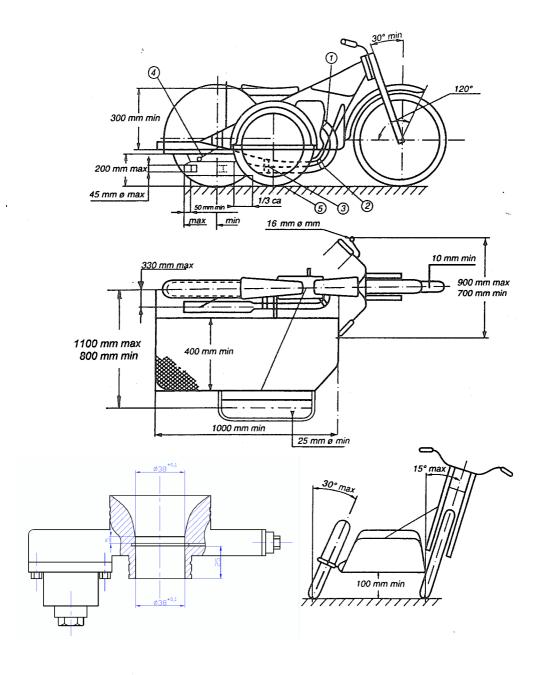


28,0

68° min

TRACK / PISTE SIDECAR

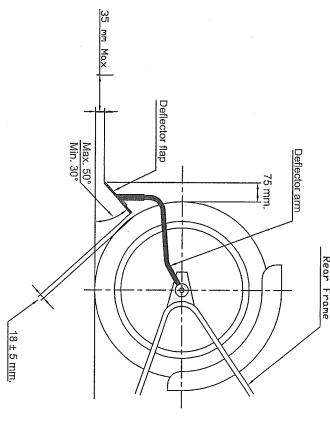
(voir / see art. 01.53)

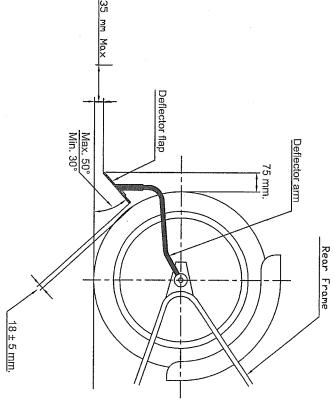


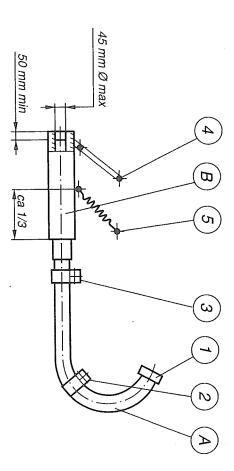
DEFLECTEUR ANTI-PROJECTION

TERE TO DEFLECTOR CLEARANCE / INSTALLATION ANGLE ESPACE ENTRE LE PNEU ET LE DEFLECTEUR / ANGLE DE MONTAGE

Dirt deflector FIM article 58.03







60 mm max 90 mm FOR ICE RACING /
POUR LA COURSE SUR GLACE

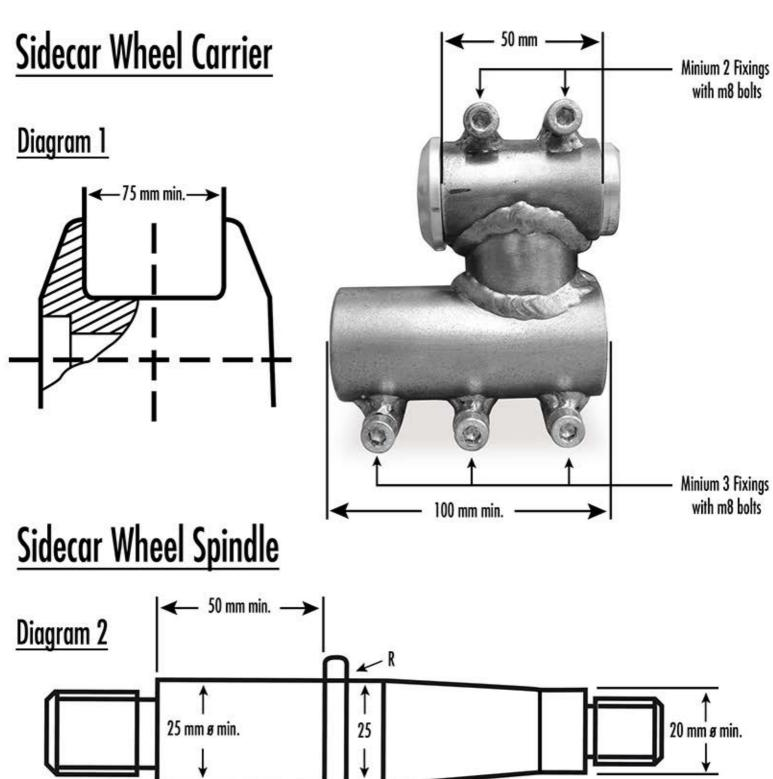
A = Exhaust Pipe (tuyau d'échappement)

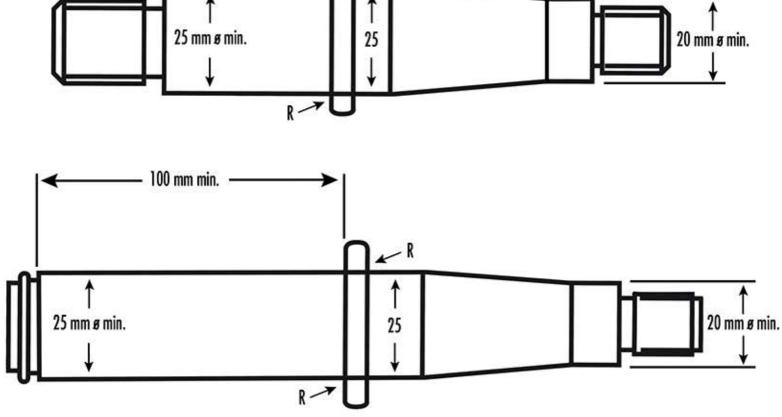
Tyre Centerline

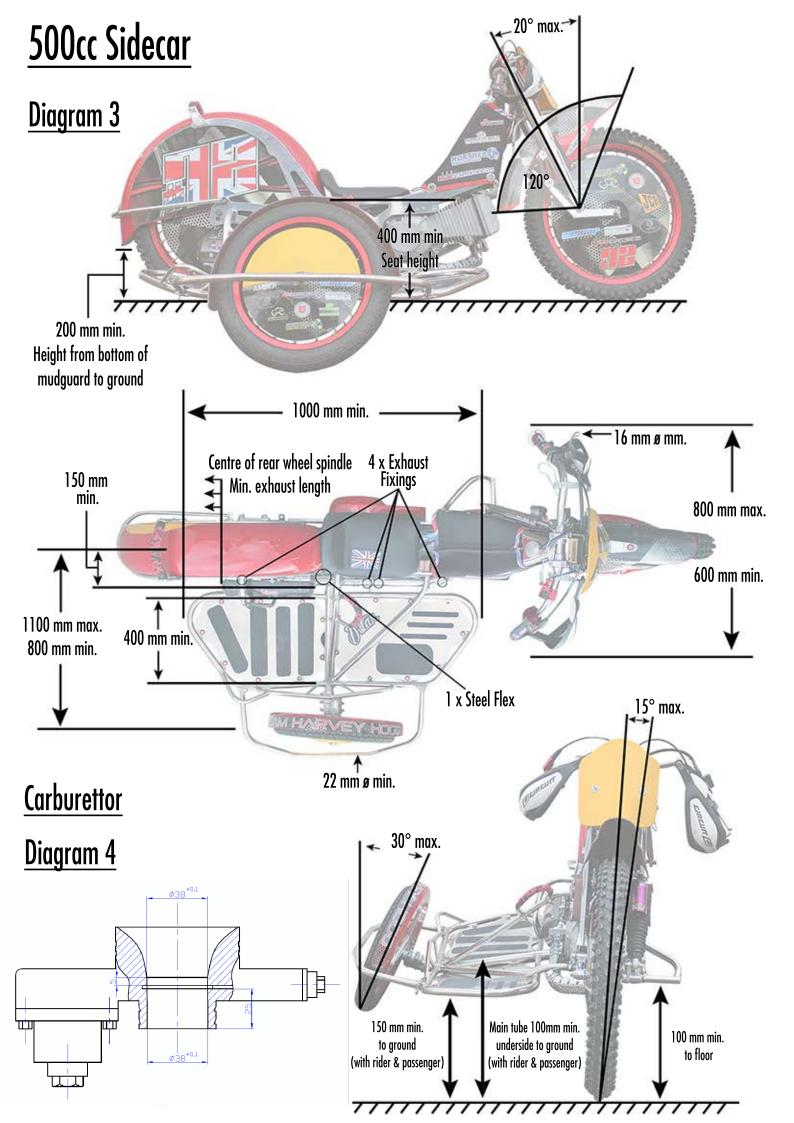
B = Silencer (silencieux)

Flap min. 250 mm. max. 300 mm.

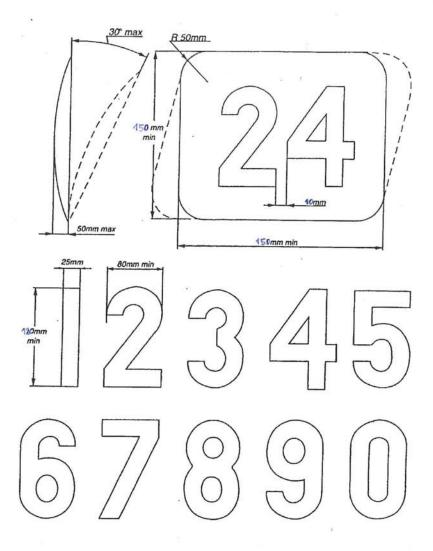
Flapholder min. 100 mm. max. 160 mm.







NUMBERS / NUMEROS



TEN FITTING TESTS FOR HELMETS DIX TESTS D'ADAPTATION POUR LES CASQUES

- Obtain correct size by measuring the crown of the head Avoir la bonne grandeur en mesurant le sommet de la tête
- Check there is no side to side movement
 Vérifier qu'il n'y ait pas de déplacement d'un côté à l'autre
- 3. Tighten strap securely
 Serrer solidement la jugulaire
- 4. With head forward, attempt to pull up back of helmet to ensure helmet cannot be removed this way

Tête en avant, essayer de soulever le casque pour s'assurer qu'il ne peut pas être enlevé de cette façon







- Check ability to see clearly over shoulder
 Vérifier si vous pouvez voir clairement par-dessus l'épaule
- Make sure nothing impedes your breathing in the helmet and never cover your nose or mouth

S'assurer que rien ne gêne votre respiration dans le casque et ne jamais couvrir le nez ou la bouche

- Never wind scarf around neck so that air is stopped from entering the helmet. Never wear scarf under the retention strap
 - Ne jamais enrouler une écharpe autour du cou, car cela empêche l'air d'entrer dans le casque. Ne jamais porter d'écharpe sous la jugulaire
- Ensure that visor can be opened with one gloved hand S'assurer que la visière peut être ouverte avec une main gantée
- Satisfy yourself that the back of your helmet is designed to protect your neck
 - S'assurer que l'arrière de votre casque a une forme telle qu'il vous protège la nuque
- Always buy the best you can afford
 Toujours acheter le meilleur que vous pouvez vous offrir

FIM Track Racing Commission Technical Control and verification list / Liste de Controle Technique et vérifications

Titre de la manifestation / Title of the Meeting:	IMN:	
Discipline / Disciplin:	Date:	
Chef Contrôle Technique: Licence No:	FMNR:	
Chief Technical Steward: Signature:	Lieu / Venue:	



	ex					
Rider Coureur Example	Example Mike Patton					
Nat.	USA					
FM Z	AMA					
Licence	999999					
Carburettor Carburateur	<u> </u>					
	GM 620 GM 402 J 889-8-1555					
Capacity Cylindrée 500 cc	500 cc 500 cc 500 cc					
Capacity Min Cylindrée Weight (Kg) Poids 500 cc 78	78 77.5 79.2					
Homologated Silencer N° Silencieux KING 2007	KING 2007 KING 2008 KING 2007					
# e	옷 옷 옷					
Environ. Mats N° <i>Matelas</i>	3					
Approved Helmets Casques FCF 22 05	ECE 22 05 SNELL M2 2005 JIS T8133					
Bikes <i>Mark</i>	1/1 1/2 1/3					
Rider's Signature Signature du coureur	Patton					

						Rider Coureur
						Nat.
						FMN
						Licence
						Carburettor Carburateur
						Engine <i>M</i> oteur
						Capacity <i>Cylindrée</i>
						Capacity Min Cylindrée Weight (Kg) Poids
						Homologated Silencer N° Silencieux
						Cut-out Environ. Coupe Mats N° circuit Matelas
						Approved <i>Helmets</i> <i>Casques</i>
						Bikes Mark
						Rider's Signature Signature du coureur

FIM Track Racing Commission Technical Control and verification during and after the Event / Controle Technique et vérifications Pendant et après la Manifestation

Titre de la manifestation / Title of the Meeting:	IMN:	
Discipline / Disciplin:	Date:	
Chef Contrôle Technique:	FMNR:	
Chief Technical Steward:	Lieu / Venue:	

Engine Capacity: Bore Dia.: Stroke: Cc			
Heat No : Engine Capacity: Bore Dia.: Stroke: Cc Engine Capacity: Bore Dia.: Stroke: Cc Cc Cc			Rider's name & first name
Course du piston: Volume: Engine Capacity: Bore Dia.: Stroke: cc			
Diam. d'alesage: Course du piston: Volume: Stroke: cc			ourse:
Stroke: Volume: cc cc			
Cc cc			<i>Diam. d'alésage:</i> Bore Dia.:
cc Rider's signature			Course du piston: Stroke:
Rider's signature			Volume:
			Signature du coureur Rider's signature



FÉDÉRATION INTERNATIONALE DE MOTOCYCLISME

FIM-LIVE COM

11, ROUTE DE SUISSE | CH - 1295 MIES cti@fim.ch

6579005